

Document Set ID: 1954510 Version: 5, Version Date: 09/03/2022







Executive Summary	3
Planning, Strategy and People	4
Corporate Planning and Risk	6
Development Services	10
Economic Development Services	17
Human Resources	24
Regulatory Compliance	28
Corporate and Community Services	29
Airport Services	31
Community Relations	35
Financial Services	38
Information Services	42
Library Services	46
Property Services	52
Saleyard Services	57
The Crossing Theatre	59
Tourism and Community Development Services.	63
Infrastructure Delivery	76
Cemetery Services	78
Design and Investigation Services	80
Fleet Management	84
Parks and Open Spaces	88
Projects and Assets	94
Sewerage Services	98
Solid Waste Management Services	103
Swimming Pools	108
Transport Services	111
Matan Camina	110

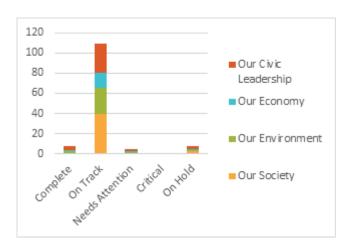
Executive Summary

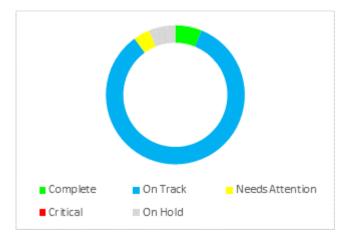
Council's Quarterly Service Report provides the community with an update on Council's progress in achieving its strategic objectives through specific actions, key performance measures and capital works programs. This allows the community to track each service in regards to what it is providing, at what cost and where works are occurring throughout the year.

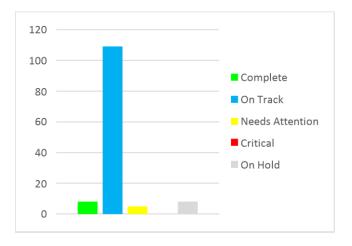
Progress by Theme – December 2021

Theme	Complete	On Track	Needs Attention	Critical	On Hold	Total
Our Society	1	40	0	0	3	44
Our Environment	2	25	2	0	1	30
Our Economy	1	15	1	0	1	18
Our Civic Leadership	4	29	2	0	3	38
	8	109	5	0	8	130









Planning, Strategy and People

DIRECTORATE



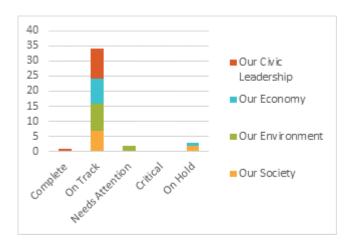
Service Plan Quarterly Report December 2021

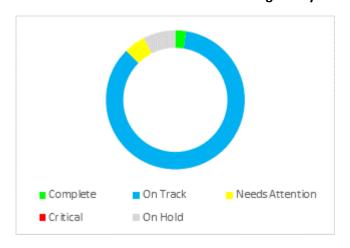
Document Set ID: 1954510 Version: 5, Version Date: 09/03/2022

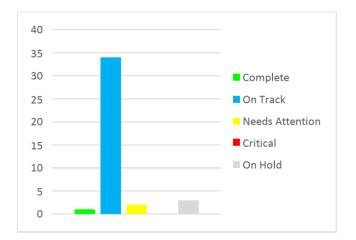
Progress by Theme – December 2021

Theme	Complete	On Track	Needs Attention	Critical	On Hold	Total
Our Society	0	7	0	0	2	9
Our Environment	0	9	2	0	0	11
Our Economy	0	8	0	0	1	9
Our Civic Leadership	1	10	0	0	0	11
	1	34	2	0	3	40





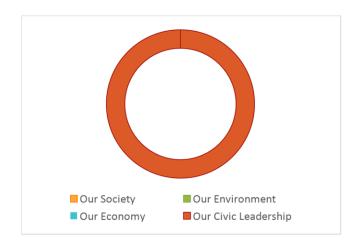


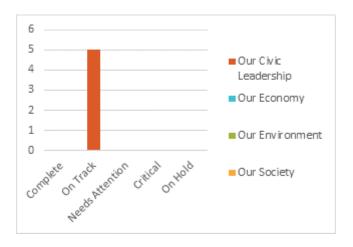


Corporate Planning and Risk - Actions

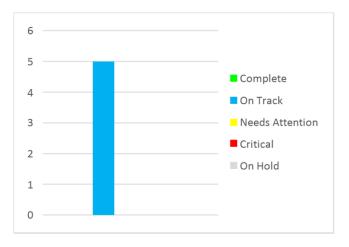
Progress by Theme – December 2021

Theme	Complete	On Track	Needs Attention	Critical	On Hold	Total
Our Society	0	0	0	0	0	0
Our Environment	0	0	0	0	0	0
Our Economy	0	0	0	0	0	0
Our Civic Leadership	0	5	0	0	0	5
	0	5	0	0	0	5









Actions	Target	Status	Progress	%
Actions 4.1.2.5 - Review of the Community Strategic Plan 2017/2027.	Target 30/06/2022	On Track	The Community Engagement Strategy has been adopted following the 28 days public exhibition period, no submissions were received. Engagement has commenced includes a survey regarding Council assets that can be accessed using the onsite QR code. The Christmas pop up shop located in Narrabri's CBD was utilised during December 2021 for engagement. Data from the Community Satisfaction Survey conducted in 2021 will form part of the review. Engagement will continue during January to March 2022 with the community being updated about locations and times through various media channels. Councillors will be briefed regarding the progress of the review at a future Councillor	% 50 %
4.1.2.6 Develop Delivery Program 2022/2026.	30/06/2022	On Track	briefing. Planning has commenced including a Project Control Group for the Resourcing Strategy as well as Request for Quote for the Asset Management Plan that forms part of the Resourcing Strategy. This action will continue to progress in conjunction with Community Engagement in Quarter 3 2022.	10 %
4.3.3.16 - Finalise the implementation of the Council's WHS management system, TechnologyOne and ensure rollout to effective operational use.	30/06/2022	On Track	The Corporate Planning and Risk team have engaged a WHS contractor to assist with improvements to Council's Safety Management Plan. The team are investigating extra digital functionality of the current safety system Vault to enhance Council's current safety management processes. A contractor has been engaged to develop an Integrated Management System (IMS) that incorporates Environment and Quality across all functions of Council. Development of the IMS will continue in Quarter 3 2022.	50 %

Actions	Target	Status	Progress	%
4.4.2.13 - Develop an	30/06/2022	On Track	Council's Executive and Managers have	50 %
overarching Council			completed workshops with Council's	
Business Continuity Plan.			consultant on the development of the	
			Business Continuity Plan (BCP). A Draft BCP	
			has been received and is currently under	
			review by the Corporate Planning and Risk	
			Team. The next phase of the project will	
			include training and an exercise scenario	
			with stakeholders, which is scheduled in for	
			March 2022.	
4.4.2.19 - Investigate and	30/06/2022	On Track	Office of Local Government (OLG) released	50 %
implement the OLG Risk			Draft guidelines for risk management and	
Management and			internal audit framework for local councils	
Internal Audit Framework			in NSW in August 2021. OLG were seeking	
for Local Councils in			feedback on the Draft guidelines until 26	
NSW.			November 2021, the Corporate Planning	
			and Risk team made a submission on behalf	
			of Council. A report was included to the	
			Audit, Risk and Improvement Committee	
			(ARIC) at the meeting in October 2021.	
			Recommendations from ARIC were included	
			in the submission. The reforming of the	
			ARIC in line with the new guidelines will	
			take place in 2022.	

Corporate Planning and Risk – Key Performance Measures

Effectiveness Measure	2021/2022	YTD
`Doing the right things`	Estimated	
Number of Incidents reported – Plant & Infrastructure (Low)	< 0	7
Reduction in Council's cumulative previous three (3) years total	< \$230,000	\$149,360
Workers Compensation Claims Cost		
Number of Lost Time Injuries (Workers Compensation Premium	< 10	1
Impacting)		
Risk Management Action Plan Completed	100 %	100 %
Audit results for Workplace Health and Safety	> 75 %	60 %
Number of Workers Compensation Claims	< 15	7
Number of Incidents reported – Injury (First Aid)	< 0	7
Number of Incidents reported – Injury (Medical Treatment)	< 0	4
Number of Incidents reported – Injury (Lost Time)	< 0	1
Number of Incidents reported – Plant & Infrastructure (Medium)	< 0	3
Number of Incidents reported – Plant & Infrastructure (High)	< 0	0
Number of Incidents reported – Plant & Infrastructure (Critical)	< 0	0

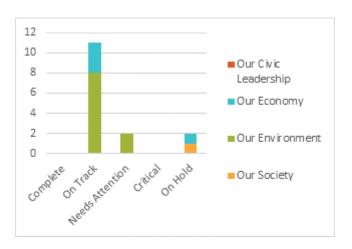
Workload Measure	2021/2022 Estimated	YTD
Number of Open Workers Compensation Claims (Rolling Average)	< 15	23
Number of Workplace Inspections Completed	> 40	18
Number of Safety Interactions completed	> 40	22

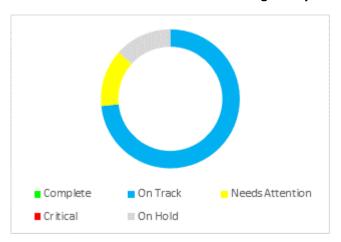
Development Services - Actions

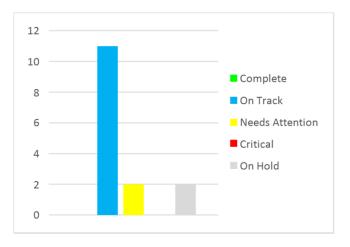
Progress by Theme – December 2021

Theme	Complete	On Track	Needs Attention	Critical	On Hold	Total
Our Society	0	0	0	0	1	1
Our Environment	0	8	2	0	0	10
Our Economy	0	3	0	0	1	4
Our Civic Leadership	0	0	0	0	0	0
	0	11	2	0	2	15









Actions	Target	Status	Progress	%
1.3.4.24 - Investigate a premiere precinct for gun clubs within the Shire.	30/06/2022	On Hold	Project not commenced due to competing operational priorities and associated resourcing limitations.	0 %
2.1.4.8 - Support animal owners through educational materials to maintain animal behaviour that is consistent with the expectations of the community.	30/06/2022	On Track	The Regulatory Compliance Team has worked with the Community and Customer Relations Team to create media content relevant to companion animal ownership and responsibilities. This content has been utilised as education material for our social media pages and in the local newspaper and are in current circulation. Council continues to include information on companion animal ownership responsibilities with all 10B Notice to Register letters. The Companion Animal Officer has procured pet merchandise to be used at community events and discount desexing days as educational support. These scheduled events will commence in 2022 due to the disruption COVID-19 has caused to the 2021 events calendar. The progress remains the same as last month, however, there has now been a confirmed calendar of community engagement events for 2022.	50 %
2.1.4.9 - Seek funding to support microchipping, desexing and responsible companion animal program campaigns.	30/06/2022	On Track	\$10,000 has been secured to run a program for desexing, microchipping and vaccination of cats of low-income earners. This program commenced in November 2021. A further \$3,000 was secured in December 2021 for the continuation of this program into 2022. The Regulatory Services team will continue to seek more funding opportunities as they become available.	50 %
2.2.3.1 - Review extractive industries environmental compliance reports and plans annually and report to Council.	30/06/2022	Needs Attention	Due to conflicting priorities, no reports have been reviewed to date.	0 %
2.2.3.2 - Audit at least four (4) former industrial development approvals issued by Council for continued compliance.	30/06/2022	Needs Attention	1 former industrial development approval was audited by Council's Development Team in response to a complaint received in November 2021.	25 %

Actions	Target	Status	Progress	%
2.2.3.3 - Request state regulatory authorities present annually to Council.	30/06/2022	On Track	Revenue NSW have presented to Council staff on new business features and functions. Council will continue to identify critical regulatory authorities and liaise with them to present to Council on an as needs basis.	50 %
2.2.4.2 - Provide training to Council managers to improve understanding of applying the principles of ecologically sustainable development (ESD).	30/06/2022	On Track	Strategic Planning Team are progressively developing a range of in-house resources to assist Managers in improving their understanding of ecologically sustainable development (ESD). Managers from across the organisation have been recently afforded the opportunity to be involved in the development of a State of the Environment (SoE) Report for Council which has been recently finalised. External scanning is also routinely conducted by the Strategic Planning Team and items of interest and relevance are progressively circulated to key internal stakeholders in the interest of continual improvement.	50 %
2.4.1.1 - Lobby for installation of an independent regional dust monitoring systems that are monitored by regulators at the proponents' cost, with a specific site being located in or in close proximity to Boggabri.	30/06/2022	On Track	Council maintains membership to the Namoi Regional Air Quality Advisory Committee and any appropriate opportunity that arises will be used to promote the need for independent dust monitoring.	50 %
2.4.2.1 - All submissions on extractive industry state significant developments will request no final void and mine plans as a condition of consent to minimise active mining footprints.	30/06/2022	On Track	The Strategic Planning Team are routinely incorporating in submissions to the NSW Department of Planning, Industry and Environment (DPIE) in relation to major mining projects a request that no final void exists and mine plans are prepared as recommended conditions of consent, in accordance with Council's adopted Policy position.	50 %

Actions	Target	Status	Progress	%
2.4.4.2 - Participate in public exhibition processes for major state significant developments to protect the community interests.	30/06/2022	On Track	The Strategic Planning team routinely participate in public exhibition processes for State Significant Developments (SSD) through the provision of coordinated technical advice and associated community advocacy in relation to a range of SSD development matters to the NSW Department of Planning, Industry and Environment (DPIE) and other Government Agencies. Recent examples include the Wee Waa High School, Silverleaf Solar Farm and Coal Mining project modifications.	50 %
2.4.4.3 - Lobby the NSW Government for monitoring actions to be performed by the regulators at the proponents' cost.	30/06/2022	On Track	Council will continue to lobby for monitoring actions to be performed by the State regulator at the proponent's cost. Reports have been submitted to relevant State regulators regarding issues within the Shire as they are encountered (including to NSW Department of Natural Resources Access Regulator regarding flood mapping issues; to NSW Water regarding the upgrade of the Wee Waa Levy; and to the Northern Inland Regional Waste Group regarding the need for illegal dumping training for Local Government).	50 %
3.4.1.1 - Maintain watching brief on developed land supplies in Boggabri, Wee Waa and Narrabri.	30/06/2022	On Track	Data analysis completed. Meeting held with local Real Estate Agents as part of an inaugural Local Housing Summit. Preliminary information used for ongoing Special Activation Precinct (SAP) project investigations including preparation of the Department of Planning, Industry and Environment (DPIE) draft SAP Housing Baseline Report.	50 %
3.4.3.1 - Review LEP and DCP requirements to meet housing strategy and new Council land use policy.	30/06/2022	On Hold	Local Environmental Plan (LEP) and Development Control Plan (DCP) requirements are being routinely reviewed and deficiencies and improvement opportunities identified. A revised, consolidated DCP is also currently under preparation however this project has been temporarily placed on hold due to resourcing considerations. Once completed the revised DCP will have an appropriate line of sight to the proposed Council Housing Strategy.	25 %

Actions	Target	Status	Progress	%
3.4.3.4 - Develop Housing Strategy for Narrabri Shire.	30/06/2022	On Track	A Housing and Land Availability Report has been prepared across all the Narrabri Shire settlements) which is informing current data analysis for the development of an overarching local housing strategy. A meeting with local Real Estate Agents has also been convened as part of a local Housing Summit to obtain feedback on local issues. Planning staff have commenced engagement with other relevant industry sectors.	50 %
3.4.4.1 - Carryout annual inspections of urban areas to identify properties requiring repair or demolition and implement a program to require action to repair or demolish derelict buildings.	30/06/2022	On Track	Inspections are conducted in the event of a complaint. Derelict buildings are reported and monitored through Council's CRM system. 2 demolition orders have been issued with an additional 4 properties being monitored by the Regulatory Compliance Team.	50 %

Development Services – Key Performance Measures

Efficiency Measure	2021/2022	YTD
`Doing things right`	Estimated	
Development Applications determined within 40 processing days	> 90 %	69 %
Development Applications approved under delegated authority	> 95 %	91 %
Complying Development Certificate determined within SEPP	> 95 %	100 %
timeframes (20 days)		
Local Government Approvals determined within 20 processing days	> 90 %	81 %
Construction Certificates determined within 20 processing days	> 90 %	59 %
Section 10.7 (previously Section 149) Certificates determined within 10	> 90 %	98 %
processing days		
Number of complaints investigated within 10 business days and	> 90	100
enforcement action taken where appropriate		

Effectiveness Measure	2021/2022	YTD
`Doing the right things`	Estimated	
Average processing time - Development Applications	< 35 Days	42 Days
Average processing time - Construction Certificates	< 20 Days	22 Days

Workload Measure	2021/2022	YTD
	Estimated	
Number of Section 10.7 (previously Section 149) Certificates lodged	> 450	217
Number of Development Applications lodged	> 150	55
Number of Swimming Pool Compliance Certificates inspections	50	20
undertaken		
Total value of Development Applications lodged	> \$15,000,000	\$17,724,671
Number of Swimming Pool Compliance Certificates Issued	> 50	3
Number of Complying Development Certificates lodged	> 10	1
Number of Construction Certificates lodged	> 70	18
Number of Section 68 Applications lodged	> 30	45
Number of building inspections undertaken	> 300	163
Number of Development Applications referred to the Land and	< 2	0
Environment Court of NSW		

Development Services – 2021/2022 Capital Works Program

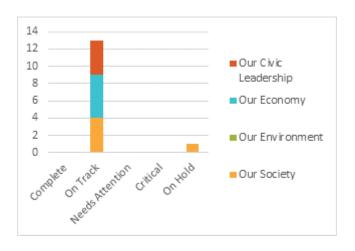
Capital Work	Budget	YTD	Projected	%	Progress
Description	Adopted			Completed	
722003 - Planning	350,000	7,864	350,000	40 %	A Construction Certificate
& Environment					(CC) has been submitted this
Capex - New					reporting period and is
Narrabri Animal					pending approval. Request
Shelter Facility					for Quotation (RFQ)
(carryover					documentation has been
2020/2021)					prepared and released to
					local contractors and trades is
					considered imminent.
					Construction scheduled to
					commence in early 2022.
Total:	350,000	7,864	350,000		

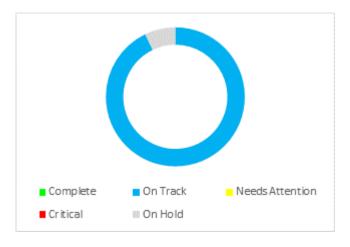
Economic Development Services - Actions

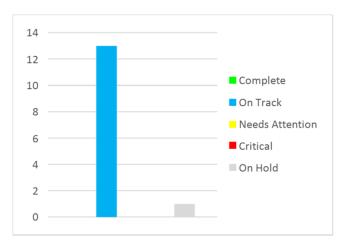
Progress by Theme – December 2021

Theme	Complete	On Track	Needs Attention	Critical	On Hold	Total
Our Society	0	4	0	0	1	5
Our Environment	0	0	0	0	0	0
Our Economy	0	5	0	0	0	5
Our Civic Leadership	0	4	0	0	0	4
	0	13	0	0	1	14









Actions	Target	Status	Progress	%
1.1.3.4 - Report biennially to Council on current child and aged care supply and demand statistics.	30/06/2022	On Track	Council made contact with all childcare/preschool organisations within the Shire which indicates a waitlist of 75% across the centres (not including Family Day Care). This is a significant increase which Council is aware of. Council has recently engaged a consultancy firm to undertake a feasibility study in respect of childcare needs within the Shire to identify current and future needs and how to best address these needs within the community. Council is in contact with the aged care	50 %
			industry and engages with individual aged care providers. Council has previously written and forwarded letters to three lifestyle village operators promoting Narrabri Shire as a suitable location for them to expand their operations and develop a new facility in Narrabri. Conversations were held after letters sent with invitations extended to all parties to visit Narrabri Shire.	
1.1.3.5 - Lobby relevant stakeholders to increase child and aged care supply.	30/06/2022	On Track	Council negotiated with Idemitsu Boggabri to develop a childcare facility in Boggabri. The result being that a facility was opened in mid-2021 with a 32 approved place capacity. Council will continue to lobby for increased child and aged care supply within Narrabri Shire.	50 %

Actions	Target	Status	Progress	%
1.1.4.3 - Partner with the business community, state and federal government to provide opportunities and actively support youth of Narrabri Shire to initiate micro and small businesses, as legitimate alternatives to securing traditional employment.	30/06/2022	On Track	Council has been awarded a grant that provide opportunities for Narrabri Shire youth to initiate micro and small businesses. Additionally, this funding supports start up businesses in the Shire and a 'pop up' shop programme that encourages the trial of new businesses in the Narrabri CBD. Council has conducted preliminary discussions with Narrabri High School's Liaison Officer regarding potential future programs and initiatives that support entrepreneurial learning and development. Council continues to partner with the business community, and State and Federal Governments to actively support microbusiness and entrepreneurship opportunities for the Shire's youth. Council actively promotes the NSW Government's Business Connect and New Enterprise Incentive Scheme (NEIS) through the Small Business in Focus e-newsletter.	50 %
1.1.4.4 - Undertake a training/skills gap analysis to identify shortfall in training opportunities and lobby for access to identified gaps and increased training within Narrabri Shire.	30/06/2022	On Track	Consultant to be engaged Quarter 3 2022 to undertake this action.	50 %
1.1.4.9 - Council to undertake discussions with Cotton Seed Distributors, Sydney University, Narrabri Shire schools and educational facilities (and other interested parties) about jointly establishing a learning and development centre.	30/06/2022	On Hold	Yet to commence due to resourcing and stakeholder availability due to current COVID-19 restrictions. Engagement with potential training partners and educational facilities to commence in Quarter 3 2022.	0 %

Actions	Target	Status	Progress	%
3.1.3.10 - Council to actively encourage community use of the core Narrabri CBD area by facilitating community events and activities in the core Narrabri CBD area.	30/06/2022	On Track	COVID-19 has impeded progress for Quarter 1 community event activities within the Narrabri CBD. Work was undertaken on Christmas period activities in the Boggabri, Narrabri and Wee Waa CBDs. Pop up shop was established to begin operations that ran for the month of December 2021. Christmas decorations were erected in the towns of Boggabri, Narrabri and Wee Waa for the festive season.	50 %
3.2.1.3 - Actively promote the opportunities of the Northern NSW Inland Port (N2IP).	30/06/2022	On Track	In parallel with the establishment of infrastructure at the Northern NSW Inland Port (N2IP) site, there is ongoing promotion to business, industry and government departments about the upcoming opportunities that will present themselves at the N2IP development.	50 %
3.2.2.4 - Partner with industry and Government to facilitate development of the Northern NSW Inland Port (N2IP).	30/06/2022	On Track	Received \$16.8 million through Growing Local Economies fund for initial infrastructure works at N2IP in 2020/2021. The Commonwealth Government announced in its 2020/2021 Budget \$7.8 million for the construction of an 1,800 metre rail siding and slip road. Council received funding through the Commonwealth Government's Interface Improvement Programme and worked with EY throughout the 4 Gate process. The final Gate 4 Strategic Business Case was submitted to the Commonwealth in late August 2021. Working with the State Government on a range of Special Activation Precinct requests. Hosted the SAP team in Narrabri in mid-December.	50 %
3.3.1.1 - Attract and encourage all new investment to Narrabri Shire by providing individual businesses with the required resources to make an informed commercial decision to invest in the Narrabri Shire.	30/06/2022	On Track	Ongoing encouragement and provision of information to a range of businesses who are in various stages of investing in Narrabri Shire. Assistance includes advising company owners of potential opportunities and locations inclusive of zoning requirements and introductions to State Government representatives for assistance. Facilitate development application process through Council and trouble shoot any issues that arise throughout the regulatory process.	50 %

Actions	Target	Status	Progress	%
3.3.2.2 - In conjunction with State and	30/06/2022	On Track	NSW Small Business Month was originally planned for October 2021, due to COVID-19	50 %
Commonwealth			has been postponed to March 2022. Council	
Governments promote			has been awarded State and	
and facilitate business			Commonwealth Government funding to	
networking events.			facilitate business networking events from	
_			Quarter 3 2022.	
4.1.1.10 - Attend relevant	30/06/2022	On Track	Council attends and provides updates to the	50 %
Chamber of Business			Chambers of Commerce in Narrabri and	
meetings within Local			Wee Waa and the Business Chamber in	
Government Area.			Boggabri. Due to COVID-19 some meetings	
			have been cancelled or are undertaken	
			electronically. Council also works with the	
			Chamber of Commerce to facilitate	
	20/05/2022	0 - 1	community events.	50 0/
4.1.1.11 - Maintain	30/06/2022	On Track	Council actively maintains the online	50 %
Council Connecting			business directory and network established	
Business online business			through the Localised platform. This	
directory and network			platform supports and highlights locally	
platform. 4.1.2.3 - Develop and	30/06/2022	On Track	owned and operated businesses. The NSW Small Business Month and Small	50 %
facilitate activities for	30/00/2022	Offitack	Business Summit have been postponed to	30 %
Small Business Month			March 2022 from October 2021 due to	
including the Small			COVID-19.	
Business Summit.			COVID 13.	
4.1.2.4 - Provide	30/06/2022	On Track	Council has established a Small Business in	50 %
information to small	, ,		Focus monthly e-newsletter that outlines	
business outlining			economic opportunities and activities in the	
opportunities and			region. The e-newsletter has over 560	
economic activity of the			subscribers with nearly a 45% opening rate.	
region.			The e-newsletter has been instrumental in	
			distributing relevant support information	
			during COVID-19. Council has attained	
			REMPLAN economic data which provides	
			relevant details to small businesses and	
			potential investors about the Narrabri Shire	
			economy.	

Economic Development Services – Key Performance Measures

Efficiency Measure	2021/2022	YTD
`Doing things right`	Estimated	
Maintain or increase Gross Regional Product amount after the construction phase of local resource companies and throughout	> \$1,800,000,000	\$1,823,000,000
drought conditions (\$M). Workforce participation rate of LGA is 5% higher than NSW average	> 5 %	4 %
participation rate	3 70	. 76
Research, write and distribute monthly e-newsletter	> 11	5

Effectiveness Measure `Doing the right things`	2021/2022 Estimated	YTD
The number of local businesses is maintained or increased.	> 1,770	1,756
Maintain or increase subscription amount to Council's monthly enewsletter	> 500	530

Workload Measure	2021/2022	YTD
	Estimated	
Attend Shire wide business and community meetings	> 20	5
Assist organisations by engaging with a combination of prospective	> 80	24
and existing business people looking to expand operations in Narrabri		
Shire.		
Promote and market Narrabri Shire to prospective businesses.	> 40	14

Economic Development Services – 2021/2022 Capital Works Program

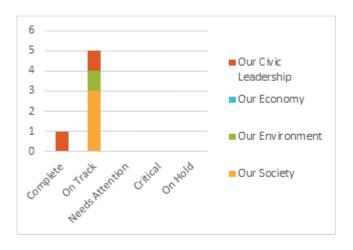
Capital Work	Budget	YTD	Projected	%	Progress
Description	Adopted			Completed	
722001 - N2IP	1,950,000	1,768,672	1,950,000	50 %	Settled on 134 hectares of
Capex - Northern					land at the Northern NSW
NSW Inland Port					Inland Port site on 30
Land Purchases -					September 2021. Land
Stage 2					Purchases finalised.
722002 - N2IP	500,000	288,042	500,000	50 %	Settled purchase of water in
Capex - Northern					the amount of 286ML on 17
NSW Inland Port					September 2021. Settled a
Water Licence					further 410ML of water on 30
Purchase					September 2021.
Total:	2,450,000	2,056,714	2,450,000	·	

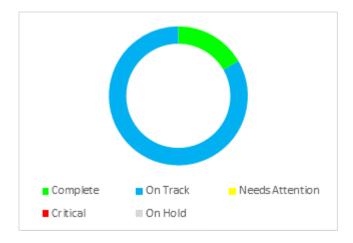
Human Resources - Actions

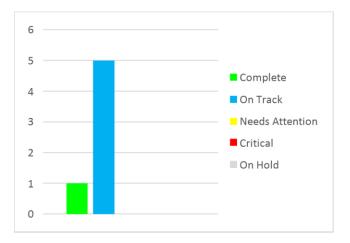
Progress by Theme – December 2021

Theme	Complete	On Track	Needs Attention	Critical	On Hold	Total
Our Society	0	3	0	0	0	3
Our Environment	0	1	0	0	0	1
Our Economy	0	0	0	0	0	0
Our Civic Leadership	1	1	0	0	0	2
	1	5	0	0	0	6









Actions	Target	Status	Progress	%
1.3.4.11 - Council to encourage and support people with a disability to apply for positions at Council.	30/06/2022	On Track	Council representatives from various sections including HR attended International Day of People with Disabilities Event at a local job network provider to provide information to people with a disability about potential employment opportunities with Council, and how to apply for them.	50 %
1.3.4.12 - Review Equal Employment Opportunity (EEO) Policy to ensure compliance with accessibility and inclusion requirements.	30/06/2022	On Track	Council is currently in the process of developing and implementing a recruitment and selection operational protocol which will include these requirements. Staff consultation through the consultative committee of draft protocol has been undertaken. Council's EEO Operational Protocol was also updated last year.	50 %
1.3.4.13 - Reduce barriers for volunteers to participate in Council programs.	30/06/2022	On Track	Ongoing implementation of Council's Volunteer Operational Protocols to occur throughout the year. Volunteers have already been utilised for Council programs, particularly at The Crossing Theatre.	50 %
1.3.4.5 - Incorporate an understanding of the needs of people with a disability into the staff induction process.	30/06/2022	On Hold	Council's onboarding processes, including the staff handbook are currently in the process of being reviewed.	5 %
2.1.1.3 - Ensure Council staff are provided with basic training to identify potential aboriginal heritage items.	30/06/2022	On Track	Cultural awareness training has been rolled out throughout the organisation via Council's e-learning platform. This will continue to be required of new staff, and Council will continue to identify further training opportunities in relation to this.	50 %
4.4.2.12 - Review Workforce Management Plan annually.	30/06/2022	On Track	Council's Workforce Management Plan has been reviewed in preparation for the development of a new plan in 2021/2022 as part of preparation of the 2022/2032 Resourcing Strategy. Updated workforce composition data and demographics are being prepared to identify key workforce management objectives and priorities. The Staff Survey is also being finalised which will assist in developing actions around staff retention.	50 %

Actions	Target	Status	Progress	%
4.4.2.17 - Investigate the	30/06/2022	Complete	This item is complete. Viability of capability	100 %
viability of implementing			framework reviewed in previous financial	
LGNSW's Local			year and it was determined that it would	
Government Capability			not be viable to implement at this point in	
Framework across			time.	
workforce management				
and development				
activities.				

Human Resources – Key Performance Measures

Efficiency Measure	2021/2022	YTD
`Doing things right`	Estimated	
Average length in Recruitment Process	< 60 Days	50 Days
Staff Turnover	< 12 %	17 %
Employee Initiated Staff Turnover	< 10 %	15 %
Employer Initiated Staff Turnover	< 2 %	2 %

Workload Measure	2021/2022 Estimated	YTD
Number of positions recruited for	60	44
Number of Apprenticeships/Traineeships	> 7	6
Number of Grievances processed	0	3
Number of Performance Management cases	0	8
Number of group training events coordinated	> 4	8
Average number of pays prepared fortnightly (average over last 26	200	207
pays)		

Regulatory Compliance – Key Performance Measures

Efficiency Measure `Doing things right`	2021/2022 Estimated	YTD
Penalty Infringement Notices Issued – Parking	> 50	21
Penalty Infringement Notices Issued – Companion Animals	> 50	47
Penalty Infringement Notices Issued – Impounded Vehicles	> 10	0
Penalty Infringement Notices Issued – Impounded Livestock	> 5	0
Penalty Infringement Notices Issued – Litter	> 10	0
Penalty Infringement Notices Issued – Illegal Dumping	> 10	0
Penalty Infringement Notices Issued – Land Contamination and	> 2	0
Pollution		
Penalty Infringement Notices Issued – Overgrown Premises	> 10	0
Penalty Infringement Notices Issued – Public Health	> 2	1
Penalty Infringement Notices Issued – Food Safety	> 2	0
Penalty Infringement Notices Issued – Swimming Pools	> 5	0
Annual Inspections - Food Premises	> 100 %	27 %
Annual Inspections – Hair Dressers	> 100 %	0 %
Annual Inspections – Beauty Salons	> 100 %	0 %
Inspections – Swimming Pools	> 100 %	0 %
Annual Inspections – Underground Petroleum Storage	> 100 %	0 %
Inspections – Aerated Wastewater Treatment Systems	> 100 %	21 %
Burning Permits Issued	> 10	12

Effectiveness Measure	2021/2022	YTD
`Doing the right things`	Estimated	
Companion Animal Programs Run (e.g. discounted microchipping,	> 2	1
desexing etc)		
Companion Animals Microchipped by Council	> 200	93
Companion Animals Registered by Council	> 200	137

Workload Measure	2021/2022	YTD
	Estimated	
Number of Companion Animals Impounded – Dogs	> 200	115
Number of Companion Animals Impounded – Cats	> 200	113
Number of Companion Animals Released to Owner – Dogs	> 20	28
Number of Companion Animals Released to Owner – Cats	> 20	5
Number of Companion Animals Rehomed – Dogs	> 50	56
Number of Companion Animals Rehomed – Cats	> 50	50
Number of Companion Animals Euthanised - Cats	< 20	56
Number of Companion Animals Euthanised - Dogs	< 20	31
Vehicles Impounded	> 3	3
Livestock Impounded	> 3	0

Corporate and Community Services

DIRECTORATE



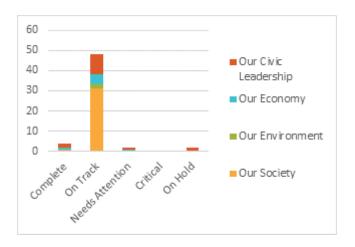
Service Plan Quarterly Report December 2021

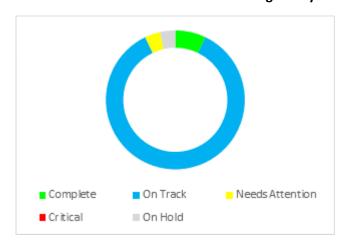
Document Set ID: 1954510 Version: 5, Version Date: 09/03/2022

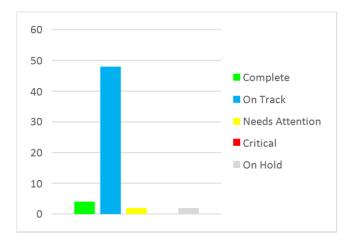
Progress by Theme – December 2021

Theme	Complete	On Track	Needs Attention	Critical	On Hold	Total
Our Society	1	31	0	0	0	32
Our Environment	0	2	0	0	0	2
Our Economy	1	5	1	0	0	7
Our Civic Leadership	2	10	1	0	2	15
•	4	48	2	0	2	56







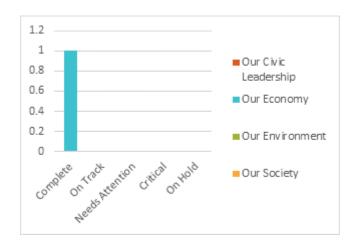


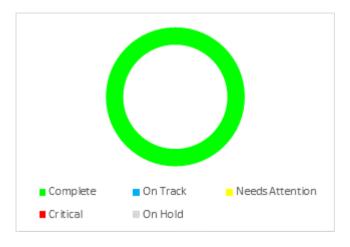
Airport Services - Actions

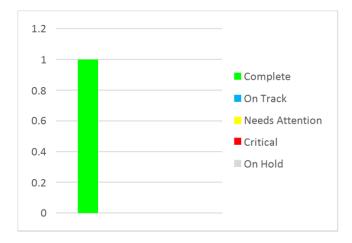
Progress by Theme – December 2021

Theme	Complete	On Track	Needs Attention	Critical	On Hold	Total
Our Society	0	0	0	0	0	0
Our Environment	0	0	0	0	0	0
Our Economy	1	0	0	0	0	1
Our Civic Leadership	0	0	0	0	0	0
-	1	0	0	0	0	1









Actions	Target	Status	Progress	%
3.1.4.3 - Conduct review	30/06/2022	Complete	Internal review has been carried out by	100 %
of Airport Master Plan.			Manager Property Services and Airport	
			Coordinator. A full external review will be	
			completed in 2022/2023.	

Airport Services – Key Performance Measures

Efficiency Measure	2021/2022	YTD
`Doing things right`	Estimated	
Total Operating Expenses per RPT Passenger	< \$42	\$200

Effectiveness Measure	2021/2022	YTD
`Doing the right things`	Estimated	
Percentage of satisfactory CASA and ATI inspections	> 100 %	100 %
Number of written complaints per annum	< 0	0

Workload Measure	2021/2022 Estimated	YTD
Number of airport usages per annum	> 1,900	924
Number of RPT aircraft movements per annum	> 960	113
Number of RPT passengers per annum	> 9,000	758

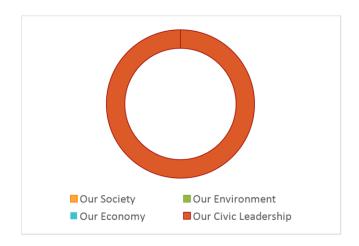
Airport Services – 2021/2022 Capital Works Program

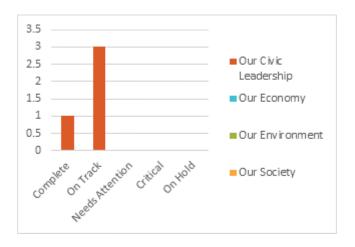
Capital Work	Budget	YTD	Projected	%	Progress
Description 700399 - Airport Capex - Terminal Design (Carry Over from 2020/2021)	Adopted 60,000	0	60,000	Completed 15 %	Concept plans being reviewed. Quotations for architectural and quantity surveyor are being reviewed.
722006 - Airport Capex - Airport Re-Seal	300,000	0	305,000	25 %	Runway re-sealing planning completed. Consultant engaged to assist with technical specifications and to supervise the installation. Tenders are currently being reviewed. Works are scheduled to commence 13 February 2022.
722007 - Airport Capex - New Airport Shed	75,000	0	70,000	25 %	The shed location has been identified. Sourcing of contractors for concreting and erection of the shed will commence in Quarter 3 2022.
Total:	435,000	0	435,000		

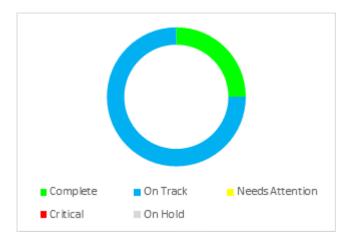
Community Relations - Actions

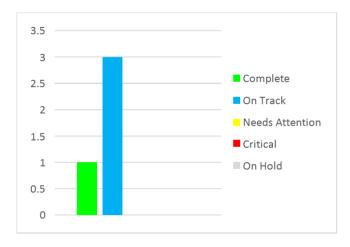
Progress by Theme – December 2021

Theme	Complete	On Track	Needs Attention	Critical	On Hold	Total
Our Society	0	0	0	0	0	0
Our Environment	0	0	0	0	0	0
Our Economy	0	0	0	0	0	0
Our Civic Leadership	1	3	0	0	0	4
	1	3	0	0	0	4









Actions	Target	Status	Progress	%
4.1.1.2 - Review and refine Customer Service Procedures.	30/06/2022	On Track	Customer service procedures are constantly evolving and being reviewed and implemented according to legislative and operational requirements.	50 %
4.1.2.2 - Conduct a customer satisfaction survey of the community.	30/04/2022	Complete	This item is complete. The 2021 Community Satisfaction Survey was completed by external third party research company Micromex in July 2021. The results of the Community Satisfaction Survey were presented to Councillors at the October 2021 Councillor briefing reporting an 80% overall satisfaction rate with Council.	100 %
4.4.2.15 - Ensure that delegations register is reviewed and updated.	30/06/2022	On Track	Delegations reviews are completed in May and November annually. A comprehensive delegations review commenced in May and has recently been completed. Delegations register is maintained as staff are onboarded and offboarded.	45 %
4.4.2.21 - Review the delegations for Council officers post Local Government Elections in September 2021.	30/06/2022	On Track	Council officer delegations are reviewed in May and November annually.	50 %

Community Relations – Key Performance Measures

Efficiency Measure	2021/2022	YTD
`Doing things right`	Estimated	
Retrieval of files from depot within a 3 day period	< 3 Days	2 Days
Registration and tasking of daily correspondence to be completed by	> 100 %	13 %
the end of each working day (% of days)		


Effectiveness Measure	2021/2022	YTD
`Doing the right things`	Estimated	
Compliance with State Records for disposal of hard copy documents	> 100 %	75 %

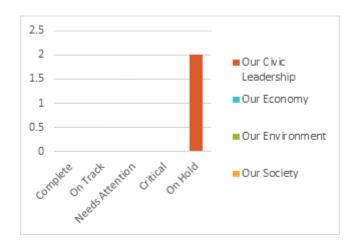
Workload Measure	2021/2022	YTD
	Estimated	
Number of Records Department correspondence	> 8,250	13,948
Percentage of CRM requests actioned by Customer Service Agents	> 30 %	56 %
Percentage of CRM Telephone Messages taken by Customer Service	20 %	15 %
Agent		
Percentage of CRM's taken by Customer Service Agent that were a	50 %	29 %
CSR		

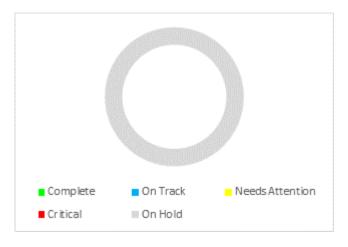
Financial Services - Actions

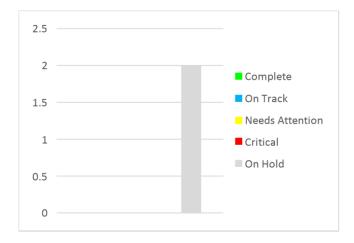
Progress by Theme – December 2021

Theme	Complete	On Track	Needs Attention	Critical	On Hold	Total
Our Society	0	0	0	0	0	0
Our Environment	0	0	0	0	0	0
Our Economy	0	0	0	0	0	0
Our Civic Leadership	0	0	0	0	2	2
	0	0	0	0	2	2









Actions	Target	Status	Progress	%
4.4.2.1 - Annually review	30/06/2022	On Hold	To be reviewed when preparing the	0 %
Council's Rating			2022/2023 budget.	
Structure to ensure				
equity and fairness in				
rating distribution.				
4.4.2.10 - Annually review	30/06/2022	On Track	Review has commenced.	10 %
Long Term Financial Plan				
as part of the Annual				
Budget Review Process.				

Financial Services – Key Performance Measures

Efficiency Measure	2021/2022	YTD
`Doing things right`	Estimated	
Rates outstanding (rates, annual charges, interest and extra charges	< 11 %	12 %
outstanding)		
Accounts receivable – average monthly percentage of accounts	< 10 %	12 %
outstanding for more than 90 days		
Accounts payable – average monthly percentage of invoices	< 5 %	2 %
outstanding for more than 30 days		

Effectiveness Measure	2021/2022	YTD
`Doing the right things`	Estimated	
Statutory Accounting and Reporting completed by due date	100 %	100 %
All taxation returns completed by due dates	100 %	100 %
Monthly investment portfolio performance meets the policy	100 %	100 %
benchmarks		
Number of days overdraft facility required	0 Days	0 Days
Rates and water accounts issued by due dates	100 %	100 %
Stocktake variances within 2% of total stock value	100 %	100 %

Workload Measure	2021/2022	YTD
	Estimated	
Number of rate assessments (annual issue)	6,740	6,990
Number of water accounts issued per quarter (last quarter issued)	4,100	4,157
Number of s603 Certificates issued	350	257
Number of pensioner rebates granted at levy	780	764
Number of accounts receivable transactions processed	700	463
Number of accounts payable transactions processed	18,000	7,873
Number of stores transactions processed	5,000	2,385


Financial Services – 2021/2022 Capital Works Program

Capital Work	Budget	YTD	Projected	%	Progress
Description	Adopted			Completed	
722008 -	40,000	40,600	40,600	100 %	Project Competed.
Procurement					
Capex - Store					
Warehouse					
Racking					
Replacement					
Total:	40,000	40,600	40,600		

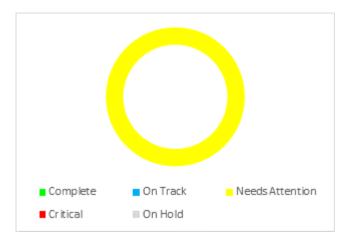
Information Services - Actions

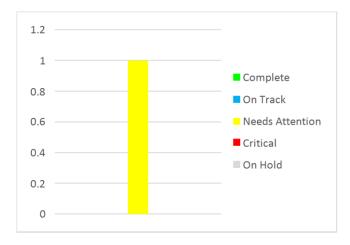
Progress by Theme – December 2021

Theme	Complete	On Track	Needs Attention	Critical	On Hold	Total
Our Society	0	0	0	0	0	0
Our Environment	0	0	0	0	0	0
Our Economy	0	0	0	0	0	0
Our Civic Leadership	0	0	1	0	0	1
-	0	0	1	0	0	1









Actions	Target	Status	Progress	%
4.2.3.6 - Monitor and	30/06/2022	Needs	2021/2022 map not updated as yet.	5 %
update community		Attention		
accessible GIS interface				
for Council's Capital				
Works Program.				

Information Services – Key Performance Measures

Efficiency Measure	2021/2022	YTD
`Doing things right`	Estimated	
Keep Internal Network Downtime to less than 5% during working hours	< 5 %	0 %
Keep Email Service downtime to 5% during working hours	< 5 %	0 %

Effectiveness Measure	2021/2022	YTD
`Doing the right things`	Estimated	
Average response time on IT helpdesk emails	< 2 Hours	2 Hours

Workload Measure	2021/2022	YTD
	Estimated	
Update asset layers in GIS	> 500	95
Number of Office 365 licenses	280	280
Number of Virtual Servers	40	43
Number of Council's Desktop/Laptop Users	200	150

Information Services – 2021/2022 Capital Works Program

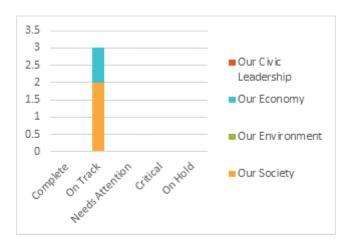
Capital Work	Budget	YTD	Projected	%	Progress
Description	Adopted			Completed	
722041 - IT Capex	20,000	0	20,000	90 %	Council ordered required
- Laptops					Laptops in Quarter 3 2021,
					but delivery has been delayed
					because of COVID-19.
722004 - IT Capex	5,000	0	5,000	90 %	Council has ordered required
- Monitors					Monitors in Quarter 3 2021,
					but delivery has been delayed
					because of COVID-19.
721006 - IT Capex	40,000	24,517	40,000	100 %	All ordered Tablets arrived in
- Mobility Devices					Quarter 2 2022 are
					operational. Project
					completed.
700318 - IT Capex	19,460	8,000	19,460	100 %	This project was completed
- Connect Depot					on 23 November 2021.
with Fibre Optic					
722047 - IT Capex	0	0	0	0 %	Increased lead time due to
- Upgrade Backup					COVID-19 induced delays.
Storage					
Total:	84,460	32,517	84,460		

Library Services - Actions

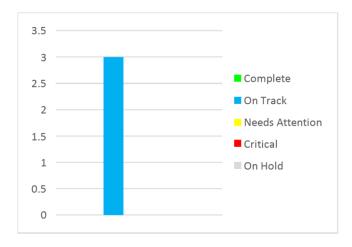
Progress by Theme – December 2021

Theme	Complete	On Track	Needs Attention	Critical	On Hold	Total
Our Society	0	2	0	0	0	2
Our Environment	0	0	0	0	0	0
Our Economy	0	1	0	0	0	1
Our Civic Leadership	0	0	0	0	0	0
-	0	3	0	0	0	3









Actions	Target	Status	Progress	%
1.1.1.1 - Deliver inclusive	30/06/2022	On Track	See below for December's inclusive,	50 %
educational and			educational and recreational programs	
recreational programs in			delivered by the Narrabri Shire Libraries:	
all branch libraries to			-Baby Rhyme Time for 0-18 months	
meet changing needs of			delivered at all shire branches.	
all the community.			-Storytime for years 2-4 delivered at all	
			shire branches; and to preschools in	
			Boggabri, Narrabri and Wee Waa.	
			-Weekly Storytime & Music Time held at	
			Narrabri Challenge Disability Services.	
			-Weekly Open Access (adult disability) Craft	
			held in the Narrabri Library.	
			-Monthly Home Library Service deliveries in	
			Boggabri, Narrabri & Wee Waa townships.	
			-Weekly Brain Training Group meet at the	
			Narrabri Library.	
			-Monthly Narrabri Library Book Club	
			meetings.	
			3	
			-Regular on the spot technology	
			instruction/programs for seniors in all	
			branches.	
			-1,000 Books Before School early literacy	
			program. 30 children registered.	
			-Narrabri Shire has been selected to	
			participate in and coordinate an early	
			literacy program, Dolly Parton's Imagination	
			Library. Social Media releases expected to	
			go out 4 January 2022.	
			-Planning underway to hold school holiday	
			activities during the summer holidays.	
			-Planning underway for Library Lovers Week	
			competition in February 2022.	
1.4.4.2 - Provide Science,	30/06/2022	On Track	Monthly STEM programs held at Bellata	50 %
Technology, Engineering			Primary and Fairfax Primary Schools in	
and Mathematics (STEM)			collaboration with teaching staff to support	
based programming in			each school's curriculum. Planning	
partnership with the			underway to hold STEM activities in the	
community' to 'Provide a			summer holidays.	
range of programs in				
partnership with				
education, health,				
science and other				
organisations in the				
community.				

Actions	Target	Status	Progress	%
3.1.1.6 - Identify	30/06/2022	On Track	Application in progress for the NSW	50 %
alternative funding			Government Summer Break Grant funding -	
opportunities to			Grant application is for cartooning	
implement innovative			workshops in Boggabri, Narrabri and Wee	
Library Outreach			Waa Libraries for ages 12 to 21 years.	
programs.				

Library Services – Key Performance Measures

Efficiency Measure	2021/2022	YTD
`Doing things right`	Estimated	
Utilisation of technologies at the Narrabri Library	> 5,000	5,465
Utilisation of technologies at the Wee Waa Library	> 1,000	2,304
Utilisation of technologies at the Boggabri Library	> 400	342
Utilisation rate of the Narrabri Library	> 500	399
Utilisation rate of the Wee Waa Library	> 50	35
Utilisation rate of the Boggabri Library	> 30	37
Net \$/user ratio below specified target for the Narrabri Library	< \$15	\$11
Net \$/user ratio below specified target for the Wee Waa Library	< \$15	\$29
Net \$/user ratio below specified target for the Boggabri Library	< \$35	\$44
Number of e-resources (e-audio and e-book) downloaded by	> 4,500	4,218
members of the Narrabri Shire Libraries via the Central North Regional		
Library's website		

Effectiveness Measure	2021/2022	YTD
`Doing the right things`	Estimated	
Number of new members at the Narrabri Library	> 250	65
Number of new members at the Wee Waa Library	> 100	16
Number of new members at the Boggabri Library	> 10	5
Overall customer satisfaction (customer service levels, resources,	> 95 %	48 %
opening hours and facilities)		
Number of Library and outreach programs for specific community	> 4	0
groups – CALD Programs		
Number of Library and outreach programs for specific community	> 6	0
groups – Indigenous Programs		
Number of Library and outreach programs for specific community	> 30	29
groups – Disability Programs		
Number of Library and outreach programs for specific community	> 50	222
groups – Adult Programs		
Number of Library and outreach programs for specific community	> 490	136
groups – Children's and Youth Programs		

Workload Measure	2021/2022 Estimated	YTD
Number of participants attending programs, events and meetings at the Narrabri Library	> 6,000	2,084
Number of participants attending programs, events and meetings at the Wee Waa Library	> 300	82
Number of participants attending programs, events and meetings at the Boggabri Library	> 100	217
Narrabri Library visitation rates	> 18,000	6,753
Wee Waa Library visitation rates	> 7,000	1,053
Boggabri Library visitation rates	> 1,500	375
Number of Physical Loans (including renewals) from the Narrabri Library	> 28,000	12,477
Number of Physical Loans (including renewals) from the Wee Waa Library	> 6,000	1,796
Number of Physical Loans (including renewals) from the Boggabri Library	> 3,000	874

Library Services – 2021/2022 Capital Works Program

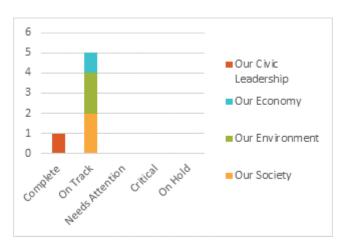
Capital Work	Budget	YTD	Projected	%	Progress
Description	Adopted			Completed	
721062 - Library Capex – Mobile Library Van (Public Library Infrastructure Grant Funded)	151,727	0	151,727	15 %	Van development has been delayed by 8 months due to COVID-19's impact on production. Graphics have been designed. Community engagement has been conducted in preparation for when the van is operational to ensure maximum
					utilisation occurs.
Total:	151,727	0	151,727		

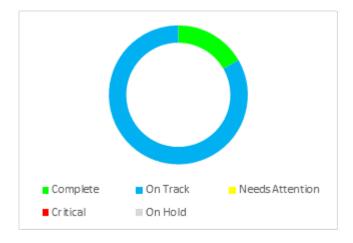
Property Services - Actions

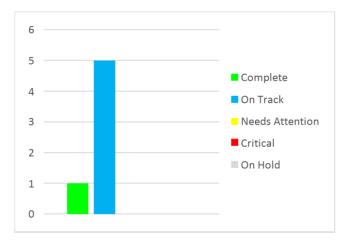
Progress by Theme – December 2021

Theme	Complete	On Track	Needs Attention	Critical	On Hold	Total
Our Society	0	2	0	0	0	2
Our Environment	0	2	0	0	0	2
Our Economy	0	1	0	0	0	1
Our Civic Leadership	1	0	0	0	0	1
	1	5	0	0	0	6









Actions	Target	Status	Progress	%
1.1.1.7 - Explore options for developing a "Civic Precinct" in the vicinity of the old Boggabri Bowling Club site, subject to the ability to purchase site from Crown Lands.	30/06/2022	On Track	NSW Department of Crown Lands have advised that Council are unable to purchase the land at the site. Council is currently reviewing options for this site to ensure that this project can proceed.	10 %
1.1.2.13 - Conduct annual condition inspections for all land and buildings to maintain public safety.	30/06/2022	On Track	Annual condition inspections have commenced. A template facilities management plan has been drafted and endorsed by Councils executive team.	40 %
2.1.2.3 - Develop and implement Plans of Management for urban open spaces and environmental areas.	30/06/2022	On Track	Council have engaged Ross Planning to assist with the preparation of the Plans of Management. Property Services have finalised the land register for the land to be included in the Plans of Management. Categorisations commencing in 2022.	20 %
2.3.1.3 - Develop and implement plans for installing energy efficient technologies and innovations at identified Council facilities i.e. solar panels, LED lighting, air conditioning.	30/06/2022	On Track	Initial investigations in energy efficient technologies have been undertaken. Planning has commenced to include capital projects into the future budget cycles.	25 %
3.4.1.3 - Market and transact developed Shannon Estate blocks and englobo site.	30/06/2022	On Track	Shannon Estate is currently listed for sale with local real estate agent Nutrien Harcourts. There are currently 12 lots remaining for sale. 2 sales in 2021/2022 with another lot currently under contract. The agent is reporting regular enquiries and interest. Increase in building prices and shortages in materials and trades has not helped with the marketability of vacant land. Internal discussions are being had regarding the englobo site.	75 %
4.3.1.2 - Investigate update and renewal requirements (including assets) for Caravan Parks throughout the Narrabri Shire.	30/06/2022	Complete	This item is complete. Renewal requirements investigated and updated. Boggabri Caravan Park has been refurbished with new amenities and facilities installed. Narrabri Caravan Park rectification works of the amenities building are well underway and on track to be completed by December 2021.	100 %

Property Services – Key Performance Measures

Effectiveness Measure	2021/2022	YTD
`Doing the right things`	Estimated	
Response time to unforeseen / urgent repairs	< 3 Days	9 Days
Collection of property leasing and licensing fees and charges	> 80 %	45 %
Attend to, negotiate and update all expiring leases, licences and	> 12	35
occupancy agreements (leases per annum)		

Workload Measure	2021/2022	YTD
	Estimated	
Complete property related Insurance claims	< 10	3
Undertake ongoing condition based assessment of Council buildings	> 50	2
Prepare plans of management, property related policies, property	> 6	2
management protocols, structures and frameworks		
Preparation of correspondence responding to external enquiries	> 250	30

Property Services – 2021/2022 Capital Works Program

Capital Work	Budget	YTD	Projected	%	Progress
Description	Adopted	_		Completed	
700010 - Property Capex - Narrabri Depot Stores Office Construction (carryover 2019/2020)	104,198	0	104,198	25 %	The final design for the Narrabri Depot Stores office is being finalised with the relevant stakeholders. DA to be relodged with updated plans and specifications. Following DA approval quotations for the construction will be sourced. Possible delays due to current material and trades shortages.
722005 - Property Capex - Demolish Old Boggabri Bowling Club	200,000	0	200,000	25 %	Planning works for the demolishing have commenced, initial discussions with contractors have begun. A scope of works and request for quotes for the works is being finalised and sent to contractors. Closing date is mid-January 2022.
721053 - Property Capex - Narrabri Caravan Park - Amenities Building Refurbishment	43,181	27,262	43,181	80 %	Refurbishment works are progressing. Works are due to be completed in March 2022.
721054 - Property Capex – Boggabri - New Doctors House (VPA Funded)	274,800	1,176	274,800	10 %	Procurement process commenced. Experiencing significant price inflation due to timber shortages and a shortage of local and suitably qualified tradespeople.
721055 - Property Capex – Gwabegar - Hall (DCP2 Funded)	0	6,552	0	100 %	Project Completed.

Capital Work	Budget	YTD	Projected	%	Progress
Description	Adopted			Completed	-
722042 - Property	0	146,300	188,205	90 %	Majority of building
Capex – Wee Waa					refurbishment works are
– Community					completed with only minor
Building					works required for final
Refurbishment					completion.
(Murray-Darling					
Basin Economic					
Development					
Program Funded)					
722046 –	0	3,760	0	90 %	Majority of furniture procured
Furniture for					and installed at the Council
Residence					residence. Project to be
					finalised in January 2022.
Total:	622,179	185,050	810,384		

Saleyard Services – Key Performance Measures

Efficiency Measure	2021/2022	YTD
`Doing things right`	Estimated	
Net Operational cost per animal sold (\$ per animal)	< \$8	\$51
Net cost of operation to Council (excluding capital)	< \$120,000	\$106,200

Effectiveness Measure	2021/2022	YTD
`Doing the right things`	Estimated	
Survey of agents and customers achieves minimum 80% satisfaction rating	> 80 %	40 %
Zero reported WHS incidents attributable to Council	< 0	0
Incidences of non-compliance with the National Saleyards Quality Accreditation (NSQA) Annual Audit	< 0	0

Workload Measure	2021/2022	YTD
	Estimated	
Number of head sold per annum	> 14,000	2,297
Number of separate uses of truck wash facilities	> 1,500	584
Number of individual sale days per annum	> 23	7

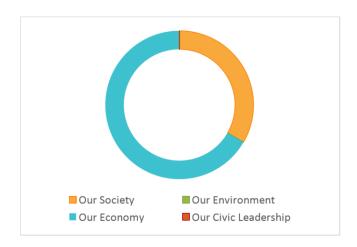
Saleyard Services – 2021/2022 Capital Works Program

Capital Work	Budget	YTD	Projected	%	Progress
Description	Adopted			Completed	
721009 - Saleyards Capex - Infrastructure Renewal (carryover 2020/2021)	15,000	5,321	15,000	50 %	The scanner for transit cattle has been purchased and is awaiting delivery. Installation was anticipated for late November 2021, however due to COVID-19 and State border restrictions this has been delayed until early 2022. Required ramp modifications have been completed.
Total:	15,000	5,321	15,000		

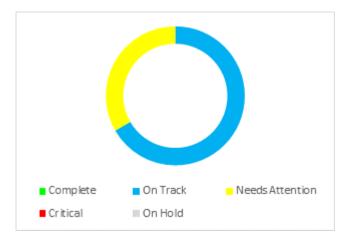
The Crossing Theatre - Actions

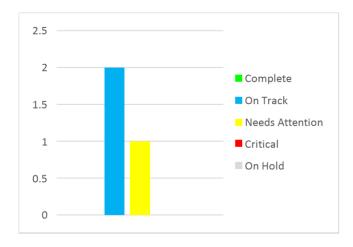
Progress by Theme – December 2021

Theme	Complete	On Track	Needs Attention	Critical	On Hold	Total
Our Society	0	1	0	0	0	1
Our Environment	0	0	0	0	0	0
Our Economy	0	1	1	0	0	2
Our Civic Leadership	0	0	0	0	0	0
	0	2	1	0	0	3









Actions	Target	Status	Progress	%
1.2.2.1 - Explore	30/06/2022	On Track	The Crossing Theatre has been working on	50 %
opportunities for the			the following projects:	
provision of arts and			- A new show has been booked in for	
cultural events in all			November 2022;	
towns and villages.			- Two Men Like Us (theatre)	
			- CREATE Festival, March 2022;	
			Wee Waa	
			- currently working with the Wee Waa	
			Community Arts and Cultural Centre about	
			have an exhibition of Council's Civic	
			Collection and also an art event for CREATE	
			2022	
			Boggabri	
			- discussions have commenced about	
			holding a CREATE event in Boggabri 2022	
			and also a one man show for May 2022.	
3.1.1.2 - Identify external	30/06/2022	On Track	Council have identified a funding	50 %
funding opportunities to			opportunity with Destination NSW for	
assist with the provision			\$20,000 for the CREATE Festival. The	
of events through The			application has been lodged and awaiting	
Crossing Theatre.			results,	
3.1.1.3 - Identify	30/06/2022	Needs	The prospectus for The Crossing Theatre is	30 %
opportunities to host		Attention	being updated for 2022. A database of	
regional and rural			Conference Sales Platforms is being	
conferencing in Narrabri			developed.	
Shire.				

The Crossing Theatre – Key Performance Measures

Efficiency Measure	2021/2022	YTD
`Doing things right`	Estimated	
Venue to fiscally operate at no more than 5.25% of General Rates	< 5 %	5 %
revenue		
Operating Costs per paying venue patron	< \$12	\$52

Effectiveness Measure	2021/2022	YTD
`Doing the right things`	Estimated	
Maintain and improve Cinema patronage levels	> 10,000	7,463
Maintain and improve Cafe patronage levels	> 12,000	5,722

Workload Measure	2021/2022	YTD
	Estimated	
Maintain and improve User Pay Events	> 200	41
Number of User Live Events held	> 29	2
Number of events held in Riverside Room	> 75	11
Number of events held in Auditorium	> 55	12
Number of events held in Exhibition Room	> 42	14
Number of events held in Gallery Lounge	> 32	12

The Crossing Theatre – 2021/2022 Capital Works Program

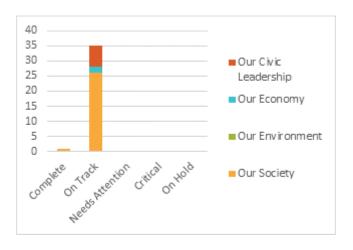
Capital Work	Budget	YTD	Projected	%	Progress
Description	Adopted			Completed	
700022 - TCT	61,382	65,265	61,382	100 %	This project was completed
Capex - The					but has now been damaged
Crossing Theatre					by the November 2021 flood
Band Room					event.
Refurbishment					
(incl Storage)					
(carryover					
2020/2021)					
Total:	61,382	65,265	61,382		

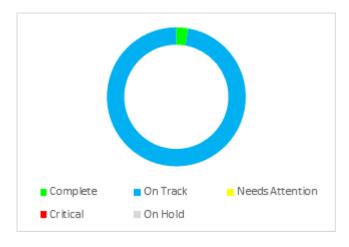
Tourism and Community Development Services - Actions

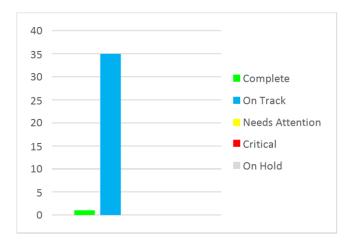
Progress by Theme – December 2021

Theme	Complete	On Track	Needs Attention	Critical	On Hold	Total
Our Society	1	26	0	0	0	27
Our Environment	0	0	0	0	0	0
Our Economy	0	2	0	0	0	2
Our Civic Leadership	0	7	0	0	0	7
•	1	35	0	0	0	36









Actions	Target	Status	Progress	%
1.1.1.8 - Development of a New Resident's Kit.	30/06/2022	On Track	Council has been successful in receiving funding for a Tree Change Campaign and will be using funding towards a "Tree Change Website/Landing Page", Resident's Kit (magazine/brochure) and advertising. Council has recently engaged a professional photographer to develop high quality content for this campaign.	35 %
1.1.2.19 - Support NSW Police to improve the community's perception of the level of crime within Narrabri Shire.	30/06/2022	On Track	Council continues to support NSW Police through platforms such as the Crime Prevention Advisory Committee and through supporting any proactive campaigns the NSW Police will be undertaking within the community. Police regularly engage with the NSW Police through the Crime Prevention Advisory Committee and will work in partnership with NSW Police in developing Crime Prevention Week to be held in June 2022.	45 %
1.1.2.20 - Support and promote educational programs targeted at assisting young people in developing healthy, respectful relationships.	30/06/2022	On Track	Council will support and promote campaigns targeting young people in developing healthy and respectful relationships such a White Ribbon Day which aims to support young men to develop positive relationships with women in their lives. Council will work with organisations such as NDCAS to support any positive local campaigns.	45 %
1.1.2.25 - Provide regular and up to date information to the community regarding personal safety measures and strategies.	30/06/2022	On Track	Council is proposing to hold "Crime Prevention Week" annually in May. Council will work with local law enforcement agencies, schools, businesses, health, civic groups and other organisations to promote awareness about crime prevention and personal safety. The inaugural event will be held in June 2022.	45 %
1.1.2.26 - Work collaboratively with government and local agencies to promote and support programs related to harm minimisation and the reduction of alcohol related violence.	30/06/2022	On Track	Council is proposing to hold "Crime Prevention Week" annually in May. Council will work with local law enforcement agencies, schools, businesses, health, civic groups and other organisations to promote awareness about crime prevention and personal safety. The inaugural event will be held (tentatively) 16/05/2022 to 22/05/2022 across the Shire. This event will include information about harm minimization aimed at reducing alcohol related violence.	45 %

Actions	Target	Status	Progress	%
1.1.2.27 - Support and encourage the provision of drug education programs in collaboration with other services to inform	30/06/2022	On Track	Council will work with local law enforcement, schools, businesses, civic groups and other organisations to promote awareness about drug use and associated health issues. Council has been in contact with and will work with CDAT (Community	45 %
community members about drug use and associated health issues.			Drug and Alcohol Team) to support local programs aimed at reducing alcohol consumption and related offending. Council as part of Crime Prevention Week 2022 will look to engage Department of Health and other relevant stakeholders to run a campaign around drugs and associated offending.	
1.1.2.29 - Provide encouragement and support to the delivery of alcohol and drug free community events within Narrabri Shire.	30/06/2022	On Track	Council has a committee that reviews all event applications. All community events are encouraged to be drug and alcohol free. Where alcohol is proposed to be served the committee ensures service of alcohol is undertaken with RSA principles and in line with legal requirements.	45 %
			Council is currently working with the facilitators of the Alcohol and Drug Foundation's Good Sports Program who are holding local workshops in the Narrabri Shire on how to manage alcohol and illegal drugs within sporting clubs at at sports events.	
			Council is working directly with the Program Facilitators to understand how Council can better support healthy sporting clubs.	

Actions	Target	Status	Progress	%
1.1.2.30 - Support educational and community based programs that encourage participation and celebrate the achievements of young people within the Shire.	30/06/2022	On Track	The Narrabri Shire Youth Council has been established to represent and promote the voice of young people in the Region, offering a platform for input into youth-focused programs and the opportunity to strengthen their professional development. The youth representatives will be able to focus on the needs of young people in the community to influence programs and projects and represent their priorities. The Youth Council will also inform on programs they believe will encourage further youth participation in their communities.	45 %
			Council also facilitates the Lillian Hulbert memorial Prize which is awarded to a young person in the Shire who has either demonstrated an act of bravery, undertaken charitable activities, or demonstrated educational or sporting excellence. Council is currently working to develop a	
			Summer Break Youth Activities Program and will apply for funding through the Office of Regional Youth, Summer Break Grant Fund.	
1.1.2.32 - Raise awareness of vandalism and malicious damage that is occurring within Narrabri Shire.	30/06/2022	On Track	Council continues to encourage residents to report vandalism or malicious damage to Council facilities. Council will take part in Graffiti Removal Day (March 2022) and encourage members within our communities to also take part to increase awareness and ownership.	25 %
1.1.2.34 - Support NSW Police to promote the provision of workshops in regional NSW aimed at tackling rural crime.	30/06/2022	On Track	Council will continue to promote any workshops within the Narrabri Shire being run by the NSW Police, especially relating to rural crime. The program for Crime Prevention Week 2022 is being developed by Council, workshops will be facilitated, and information disseminated regarding raising awareness around rural crime and reporting of rural crime.	45 %
			Council has engaged NSW Police and NSW Farmers as stakeholders for the 2022 Crime Prevention Week specifically to promote awareness of, and encourage reporting of rural crime.	

Actions	Target	Status	Progress	%
1.1.2.35 - Raise awareness through the facilitation of NSW Police talks about community safety and rural crime prevention methods at community meetings and activities.	30/06/2022	On Track	Council will continue to promote any workshops within the Narrabri Shire being run by the NSW Police, especially relating to rural crime. During Crime Prevention Week 2022 being developed by Council, workshops will be facilitated, and information disseminated regarding raising awareness around rural crime and reporting of rural crime. Council is attending community meetings to promote Crime Prevention week and to understand topics the community would like addressed during this event.	45 %
1.1.2.36 - Provide regular and up to date information to the rural community regarding crime prevention strategies and measures.	30/06/2022	On Track	Council will continue to promote any workshops within the Narrabri Shire being run by the NSW Police, especially relating to rural crime. During Crime Prevention Week 2022 being developed by Council, workshops will be facilitated and information disseminated regarding raising awareness around rural crime, crime prevention and reporting of rural crime.	45 %
1.1.2.37 - Raise awareness through the facilitation and promotion of Domestic Violence campaigns.	30/06/2022	On Track	Council is also actively collaborating with organizations who have a focus on preventing domestic violence and will support any anti domestic violence campaigns that are implemented either locally or more broadly. As Council is developing Crime Prevention week in June 2022, a significant focus will be to develop and run a anti domestic violence campaign.	45 %
1.1.2.40 - Raise awareness and provide support for programs and campaigns aimed at reducing drug use (e.g. Dob in a Dealer).	30/06/2022	On Track	Council continues to support NSW Police campaigns and programs that are aimed at reducing drug use. As part of Crime Prevention Week in 2022 Council will further look to run events and activities aimed at raising awareness of drug use harms and associated offending.	45 %
1.1.2.41 - Investigate methods to capture information and statistics on the type, location, and scope of vandalism and malicious damage to Council resources and facilities.	30/06/2022	On Track	Council is liaising with internal stakeholders to review current processes to identify methods to better capture information and statistics on incidents of vandalism and malicious damage to Council facilities.	45 %

Actions	Target	Status	Progress	%
1.1.2.42 - In conjunction with NSW Police, design and deliver an awareness campaign on the importance of reporting rural crime to Police.	30/06/2022	On Track	Council will look to hold "Crime Prevention Week" in May 2022 which will include an awareness campaign around the importance of reporting rural crime. The campaign will include distributing information online, social media and in	45 %
			person workshops. Council has already engaged NSW Police and NSW Farmers Federation to be part of the event.	
1.1.2.43 - Lobby for a PCYC to be established in the Narrabri Shire.	30/06/2022	On Track	Council continues to look at the viability of a PCYC. Council is currently reviewing a Draft Memorandum of Understanding between Council and PCYC towards undertaking mutual research into the establishment of a local PCYC.	35 %
1.1.4.6 - Establish and operate a Narrabri Shire Youth Council in collaboration with the Shires Schools.	30/06/2022	On Track	The Narrabri Shire Youth Council has now been formally established having held successful elections for the Youth Mayor, Youth Deputy Mayor and Secretary. The Youth Council has a total of 10 representatives who will look to highlight youth issues and be a voice for young people across the Shire. The Youth Council will meet monthly and are due to undertake a leadership program in December 2021. Guest speakers are invited to each meeting to develop awareness of services within the shire, and thus identify gaps. In 2022 Council will look to work with the Youth Council to develop a Youth Strategy.	50 %
1.2.3.3 - Review sign posting for adequacy and incorporate latest digital technology to raise awareness of assets across the Shire.	30/06/2022	On Track	The large LED Screen at the Narrabri Region Visitor Information Centre has been installed and is now fully operational. Staff are working to develop a LED Screen Policy on how to best manage content for the screen. Staff are also developing a schedule to promote and highlight our local attractions as well as seasonal messaging, eg. Christmas/New Year.	95 %

Actions	Target	Status	Progress	%
1.2.3.5 - Identify opportunities to showcase Narrabri Region through the development and implementation of tours (e.g. AgriTourism, Historical, Natural Wonders).	30/06/2022	On Track	Council continues to identify opportunities to increase the visitor economy through developing tours. Council is continuing to work on a Bus Tour Prospectus which was delayed due to COVID-19. Council is in contact with relevant stakeholders across various industries to identify opportunities to showcase the region.	25 %
1.2.4.11 - Establish a working group to develop and implement the 'Review and Reflect' Reconciliation Action Plan.	30/06/2022	On Track	Council is looking to establish one or more working groups across the Narrabri Shire to develop the Review and Reflect Action Plan. Council will work with the Local Aboriginal Lands Councils in each area to best understand how to develop and implement the plan to ensure actions are meaningful and reflect the needs of each local Aboriginal community.	35 %
1.2.4.7 - In partnership with local indigenous Community stakeholders, facilitate Reconciliation Week and NAIDOC Week.	30/06/2022	On Track	Council will organise events for Reconciliation Week and NAIDOC week in 2022. Reconciliation Week is held 27/05/2022 to 03/06/2022 and NAIDOC Week was meant to be held from 03/07/2021 to 10/07/2021 but was cancelled due to COVID-19. Council is committed to working with the Local Aboriginal Lands Councils and the Aboriginal community for both events. Council has already started to engage with stakeholders for 2022 events.	25 %
1.2.4.9 - Support and progress the State Heritage Register nomination for Waterloo Creek.	30/06/2022	Complete	This item is complete. On 25/06/2021 Waterloo Creek massacre site at 3837 Millie Road, Jews Lagoon, was declared a site of state heritage significance as "a place of frontier conflict." and formally gazetted. This action has been completed and Council will continue to work with the committee to further establish the site.	100 %
1.3.4.10 - Support community organisations and sporting clubs to remove barriers and increase participation of people with a disability.	30/06/2022	On Track	Council is committed to supporting inclusion in Sport across the Shire and like the Business Inclusion Brochure, Council will look to develop either a brochure or fact sheet for local sporting clubs to encourage the removal of barriers to participation for people with a disability.	25 %

Actions	Target	Status	Progress	%
1.3.4.20 - Support interagency meetings to improve communications and develop mutually beneficial outcomes. 1.3.4.4 - Promote an	30/06/2022	On Track On Track	Council continues to attend meetings within the community including Narrabri Interagency and Youth Interagency Meetings. These meetings have been limited due to COVID-19 Restrictions. The next Interagency Meeting in schedule for the 08/02/2022. Council will also run a campaign on social	50 % 45 %
understanding of inclusion within the business community through distribution of information and support for educational programs.			media on access and inclusion within our business community. Council will also look to re-vamp the previous Access and Inclusion Business Brochure to be handed out across the Shire.	
1.4.1.3 - Advocate for a School for Specific Purpose (SSP) to be established in Narrabri to provide specialist and dedicated support for students with moderate to high learning needs, and who meet the NSW Department of Education's Disability Criteria.	30/06/2022	On Track	Council is in the process of establishing a working group to further advocate for the establishment for a School for Specific Purpose. Recently Council and the Access and Inclusion Advisory Committee was able to meet with the Principal of GS Kidd Memorial School who provided the committee with the background to the establishment of the School and discussed considerations as to stakeholders for the working group. Through the current Special Activation Precinct investigations Council has been successful in raising the issue of a School for Specific Purpose for Narrabri, with relevant consultants being made aware of the need. The consultant responsible for strategic planning for Education will be contacted.	35 %
3.1.2.9 - Improve the gateway entry signage on the Shire boundaries.	30/06/2022	On Track	Council has received formal concurrence from Transport for NSW for the installation of the gateway signage. Council is now working with contractors regarding manufacturing and installation.	90 %

Actions	Target	Status	Progress	%
3.3.1.8 - Develop and implement campaign to attract new residents to the Shire.	30/06/2022	On Track	Council secured funding for a tree change campaign aimed attracting new residents to the Shire. This will develop a new website/landing page to promote the Narrabri Shire, and from which visitors to the site will be linked to other areas such as the N2IP website, and Council's and Tourism's website. A brochure/magazine will also be developed to provide information on the Shire which can be provided to new resident or potential residents.	40 %
			Council has recently engaged a professional photographer to obtain content for the different platforms.	
4.1.1.3 - Successfully organise and run Australia Day Event.	30/06/2022	On Track	Nominations for Australia Day 2022 closed on the 29/10/2021 and a report was tabled at the November 2021 Ordinary Council Meeting. Events have been confirmed to be held in Narrabri, Boggabri and Wee Waa. Due disruptions from the ongoing COVID-19 pandemic event scheduling may change.	75 %
4.1.1.4 - Successfully organise and run the Lillian Hulbert Scholarship and award presentation.	31/01/2022	On Track	Nominations for the Lillian Hulbert Memorial Prize have closed and applicants formally reviewed by the panel. Eligible nominations have been taken to the next phase which is an interview with the panel. Interviews will be held on the 11/02/2022 and the winner will be announced at a morning tea/ceremony on the 24/02/2022.	65 %
4.1.1.5 - Successfully organise and run International Women's Day Event.	28/02/2022	On Track	International Women's Day (IWD) will be held on 08/03/2022. Council has confirmed four speakers for the event which all revolve around STEM Industries, to create awareness around the opportunities and possibilities within these sectors. This correlates with the IWD theme for 2022 which is #breakthebias. The event will be held at the Crossing Theatre and is open to all in the Shire.	65 %
4.1.1.6 - Successfully organise and run Youth Week activities.	31/03/2022	On Track	Youth Week will be held from 04/04/2022 to 14/04/2022. Council is working in collaboration with Youth Council representatives to identify suitable activities to be held during youth week.	35 %

Actions	Target	Status	Progress	%
4.1.1.8 - Successfully	30/04/2022	On Track	The Bush Bursary Program will run in	75 %
organise the Bush			January 2022, the schedule for placements	
Bursary Placement			has been finalised with students due to	
Program.			arrive in Narrabri on the 16/01/2022. The	
			schedule has been forwarded to the Rural	
			Doctors Network who facilitate the	
			program, they have provided feedback that	
			they are extremely happy with the schedule	
			and appreciate Councils efforts.	
4.1.1.9 - Organise and	28/02/2022	On Track	The Seniors Festival is held from 13/04/2022	0 %
run the Seniors Festival			to 24/04/2022, Council is looking to work in	
and Awards.			partnership with relevant organisations to	
			develop appropriate activities during the	
			week.	
4.1.4.2 - Annual National	30/06/2022	On Track	The Volunteer Award Luncheon to be held	0 %
Volunteers week			during Volunteers Week (running from	
celebration held.			16/05/2022 to 22/05/2022).	

Tourism and Community Development Services – Key Performance Measures

Efficiency Measure `Doing things right`	2021/2022 Estimated	YTD
That each Youth Council meeting is completed within the allocated timeframe (school lunch break).	> 85 %	100 %
Percentage of Access and Inclusion Committee Meetings that comply with operating procedures as set out in the Terms of Reference (ie quorum is met and agenda prepared and distributed in time and adhered to).	> 100 %	100 %
Percentage of Crime Prevention Committee Meetings that comply with operating procedures as set out in the Terms of Reference (ie quorum is met and agenda prepared and distributed in time and adhered to).	> 100 %	100 %
Net cost for provision of visitor service per visitor (VIC patrons)	< \$2	\$48

Effectiveness Measure `Doing the right things`	2021/2022 Estimated	YTD
Percentage of Council and Community Grants submitted that are successful.	> 25 %	38 %
Value of Council and Community Grants submitted that are successful (\$).	> \$6,000,000	\$10,087,362
The number of youth-based actions formulated through the Youth Council that are undertaken.	> 6	5
Provide advice and recommendations on major projects, community events and significant development applications to ensure access and inclusion issues are identified and resolved.	> 4	2
Average sales per walk in patron for the Narrabri VIC	< \$3	\$9
Number of redeemed voucher from trade show distributions	> 250	1,167
Overall visitor satisfaction (Surveys and Social Media)	> 96 %	97 %

Workload Measure	2021/2022	YTD
	Estimated	
Attend Shire wide community group meetings.	> 60	13
Number of Grant Applications submitted by Council or jointly with	> 48	14
Community Groups.		
Facilitate and provide resources to community events	> 12	6
Co-ordinate and run Narrabri Shires Youth Council Meetings.	> 8	6
Co-ordinate and run Narrabri Shires Access and Inclusion Advisory	> 4	2
Committee.		
Co-ordinate and run Narrabri Shires Crime Prevention Advisory	> 4	1
Committee.		
Number of visitors to the VIC	> 35,000	4,886
Number of Information packs distributed at trade shows	> 8,100	1,167
Complete visitor satisfaction survey	> 125	190

Workload Measure	2021/2022 Estimated	YTD
Number of social media users	> 1,800	276
Number of community events and conferences facilitated	> 38	5

Tourism and Community Development Services – 2021/2022 Capital Works Program

Capital Work	Budget	YTD	Projected	%	Progress
Description	Adopted			Completed	
700350 - Tourism Capex - Gateway Signage (carryover 2019/2020)	200,060	382	200,060	85 %	Council was given verbal approval in Quarter 1 2022 for the installation of the Gateway Signage in 3 locations across the Narrabri Shire, with the fourth location being delayed due to significant work along the highway at Bellata. Council was granted formal approval from Transport for NSW in Quarter 2 2022.
722009 - Tourism Capex - Town Signage	180,000	0	180,000	35 %	Council will be replacing all town signage across the Shire, existing signage can be replaced without a formal DA, however for new sites a DA will be required. Council is currently obtaining required documentation and working with a contractor to develop technical drawings required for the DA.
Total:	380,060	382	380,060		

Infrastructure Delivery

DIRECTORATE



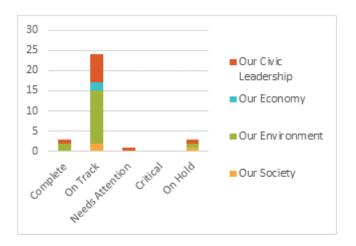
Service Plan Quarterly Report December 2021

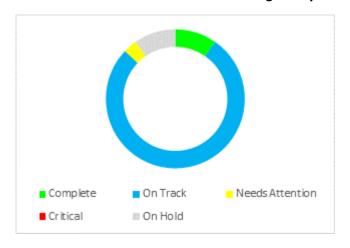
/ U

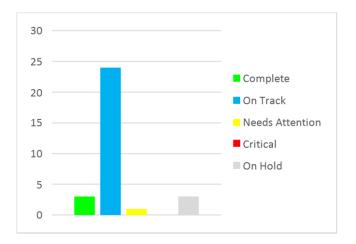
Progress by Theme – December 2021

Theme	Complete	On Track	Needs Attention	Critical	On Hold	Total
Our Society	0	2	0	0	1	3
Our Environment	2	13	0	0	1	16
Our Economy	0	2	0	0	0	2
Our Civic Leadership	1	7	1	0	1	10
	3	24	1	0	3	31









Cemetery Services – Key Performance Measures

Efficiency Measure	2021/2022	YTD
`Doing things right`	Estimated	
Revenue from interments fee charges cover at least half of the	< 50 %	75 %
associated Interment Expenses.		

Effectiveness Measure `Doing the right things`	2021/2022 Estimated	YTD
Number of written complaints relating to interments	< 0	0
Number of written complaints regarding maintenance of Cemeteries	< 0	0

Workload Measure	2021/2022 Estimated	YTD
Number of incidents of vandalism incurred at Council managed Cemeteries	< 10	16
Number of casket interments	90	42
Number of ash interments	10	7

Cemetery Services – 2021/2022 Capital Works Program

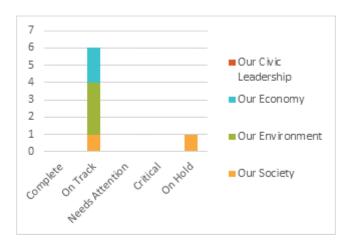
Capital Work	Budget	YTD	Projected	%	Progress
Description	Adopted			Completed	
700132 -	50,000	0	50,000	10 %	Designs have been
Cemeteries Capex					completed as this project was
- Narrabri Lawn					to be combined with the Kerb
Cemetery -					and gutter tender and this is
Renew Internal					now on hold to next financial
Roads & Carpark					year. The funds form this
					budget have been re voted to
					projects in Wee Waa and
					Boggabri cemeteries to
721050 -	7,000	6 002	7,000	90 %	improve their access roads.
Cemeteries Capex	7,000	6,982	7,000	90 %	Columbarium wall completed in July 2021. Remaining
– Gwabegar -					budget to be used on
Columbarium					memorial seating.
Wall Construction					memorial seating.
(carryover					
2020/2021)					
722045 -	50,000	0	50,000	5 %	Finalising designs. Designs
Cemeteries Capex					scheduled to be completed
– Wee Waa –					by Quarter 2 2022.
Upgrade Entrance					Construction to commence in
Road					Quarter 3 2022.
Total:	107,000	6,982	107,000		

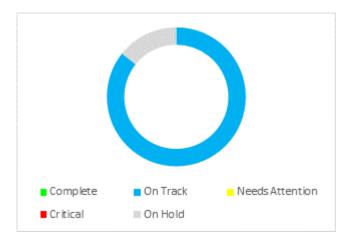
Design and Investigation Services - Actions

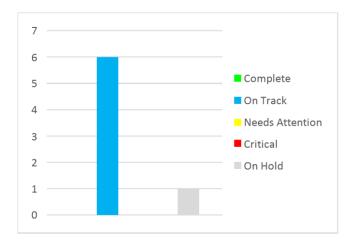
Progress by Theme – December 2021

Theme	Complete	On Track	Needs Attention	Critical	On Hold	Total
Our Society	0	1	0	0	1	2
Our Environment	0	3	0	0	0	3
Our Economy	0	2	0	0	0	2
Our Civic Leadership	0	0	0	0	0	0
-	0	6	0	0	1	7









Actions	Target	Status	Progress	%
1.1.2.3 - Support and liaise with community groups and local residents regarding traffic and alcohol free zoning requirements. 1.2.3.7 - Undertake a preliminary feasibility study into the establishment of a weir down stream from The Crossing Theatre.	30/06/2022	On Track On Hold	Alcohol Free Zones are due for renewal by 01/07/2023 (Minute 091/2020). Support of local events and assistance for community groups requiring Council approval for traffic related matters and suspension of alcohol-free zones is ongoing and as required. Awaiting project brief to enable preliminary investigation works to commence.	0 %
2.1.3.14 - Develop a Safe Routes for Seniors program in the Shire by auditing popular routes in association with a senior/aged care facility, make improvements and then promote their use (including signage of routes).	30/06/2022	On Track	Safe Routes for Seniors Program to be developed as part of the ongoing Disability Inclusion Action Plan (DIAP). Identified routes that specifically require consultation with community groups are submitted to the DIAP Committee for comment.	50 %
2.1.3.15 - In association with schools, audit key routes to school and improve the facilities along these routes and report to Council.	30/06/2022	On Track	Priority routes have been identified and concept designs completed for future Capital Works Programs. Identified projects will be constructed once grant funding opportunities are made available.	50 %
2.1.3.6 - Ensure appropriate regulatory and guidance signage is provided on all existing and proposed walk and cycle facilities.	30/06/2022	On Track	Audit of signage along walk and cycle facilities is ongoing as part of routine maintenance and improvement projects. All engineering designs consider appropriate regulatory and guidance signage requirements in accordance with Australian Standards, Transport for NSW and AustRoads guidelines.	50 %
3.2.2.1 - Adapt road strategies to manage the impact of regionally important projects such as the Inland Rail and other significant freight requirements on the future road network of the Narrabri Shire.	30/06/2022	On Track	As a part of the road network hierarchical review, roads will be classified in accordance with their future use and funding sought on this basis. Work has also commenced into the expansion of one of Council's main quarries to help decrease reliance on privately owned sources of material.	50 %

Actions	Target	Status	Progress	%
3.2.3.1 - Consult with	30/06/2022	On Track	Discussions with heavy vehicle operators are	50 %
relevant stakeholders on			ongoing and as required. All heavy vehicle	
opportunities to increase			movements are processed by the National	
efficiencies on freight			Heavy Vehicle Regulator. New routes are	
movements to, through			assessed in accordance with the Heavy	
and from the Narrabri			Vehicle National Law and Regulations.	
Shire and report findings			-	
to Council.				

Design and Investigation Services – Key Performance Measures

Efficiency Measure	2021/2022	YTD
`Doing things right`	Estimated	
Cost per kilometre of road design produced (\$/km)	< \$7,500	\$5,800

Effectiveness Measure	2021/2022	YTD
`Doing the right things`	Estimated	
Internal designs completed within the allocated (agreed) timeframe	100 %	100 %
External designs reviewed and comment provided within 15 working	100 %	100 %
days		
Heavy Vehicle permits assessed and completed within 15 working days	100 %	100 %
Development Applications assessed and reply submitted to the	100 %	100 %
Director of Infrastructure Delivery within 15 working days		
Dial Before You Dig requests are replied to within 3 working days	100 %	100 %

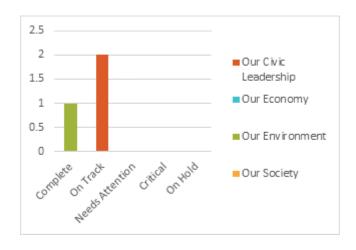
Workload Measure	2021/2022	YTD
	Estimated	
Number of major projects completed (>\$100,000 total project cost)	20	7
Number of minor projects completed (<\$100,000 total project cost)	150	24
Number of external designs assessed	60	27
Number of Traffic Count Data collected	> 200	87
Number of Heavy Vehicle Permits assessed	120	330
Number of Development Applications assessed	60	30
Number of Dial Before You Dig requests completed	50	22

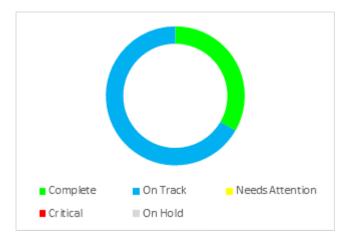
Fleet Management - Actions

Progress by Theme – December 2021

Theme	Complete	On Track	Needs Attention	Critical	On Hold	Total
Our Society	0	0	0	0	0	0
Our Environment	1	0	0	0	0	1
Our Economy	0	0	0	0	0	0
Our Civic Leadership	0	2	0	0	0	2
-	1	2	0	0	0	3









Actions	Target	Status	Progress	%
2.2.1.1 - Actively partner with the Rural Fire Service (RFS) and State Emergency Services (SES) to ensure plant and equipment are appropriate.	30/06/2022	On Track	Council's Fleet Services Department continues to assist RFS and SES with maintenance schedules for emergency vehicles and provides technical assistance as required.	50 %
4.4.4.2 - Develop, review and prioritise relevant fleet replacement programs.	30/06/2022	On Track	Council has developed a Fleet Management Policy to address: - Conformity with Statutory and Regulatory requirements A cost-effective approach A safe, reliable, and competitive service Investment security in a "base level" of Fleet assets, replaced at regular intervals Minimisation of environmental impact.	75 %
4.4.4.3 - Consult with key stakeholders on plant and vehicle replacement requirements to ensure fit for purpose and greatest return for Council.	30/06/2022	On Track	Council's Fleet Services maintains a 10-year asset replacement program that is used to justify asset replacement and specify asset inclusions with the asset owner.	75 %

Fleet Management – Key Performance Measures

Efficiency Measure `Doing things right`	2021/2022 Estimated	YTD
Percentage of total maintenance conducted was unplanned	< 40 %	18 %

Effectiveness Measure	2021/2022	YTD
`Doing the right things`	Estimated	
Number of planned maintenance activities completed on time	> 95 %	73 %
Residual Value vs Auction Proceeds	85 %	50 %

Workload Measure	2021/2022 Estimated	YTD
Number of Service Requests recorded	2,274	1,145
Number of Plant Procurement Renewals	80	22
Number of Insurance Claims	< 20	31
Number of Disposal Assets Despatched to Auction	77	30

Fleet Management – 2021/2022 Capital Works Program

Capital Work	Budget	YTD	Projected	%	Progress
Description	Adopted			Completed	
700087 - Fleet	3,753,000	1,210,488	3,753,000	50 %	Capital Fleet acquisitions
Capital					proceed following the
Acquisitions					approval of the Capital
					budget and progress through
					Council's normal
					procurement guidelines.
Total:	3,753,000	1,210,488	3,753,000		

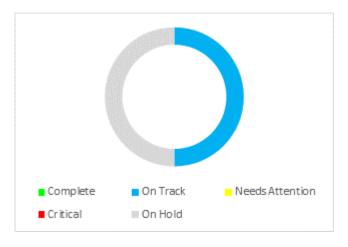
Parks and Open Spaces - Actions

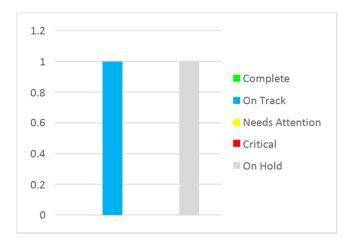
Progress by Theme – December 2021

Theme	Complete	On Track	Needs Attention	Critical	On Hold	Total
Our Society	0	0	0	0	0	0
Our Environment	0	1	0	0	1	2
Our Economy	0	0	0	0	0	0
Our Civic Leadership	0	0	0	0	0	0
•	0	1	0	0	1	2









Actions	Target	Status	Progress	%
2.1.3.22 - Investigate the	30/06/2022	On Hold	Council will begin to review RMCC	0 %
feasibility of planting a			restrictions first before addressing planning	
northern tree corridor			or design.	
along the Newell				
Highway.				
2.1.4.6 - Promote	30/06/2022	On Track	Council's Weeds Team will distribute	50 %
vegetation rehabilitation			information related to rehabilitation and	
as a key part of weed			improved weed control as part of their	
management.			public engagement strategy.	

Parks and Open Spaces – Key Performance Measures

Efficiency Measure	2021/2022	YTD
`Doing things right`	Estimated	
Annual cost per Ha to maintain Sports Facilities.	< \$3,500	\$3,985
Annual cost per Ha to maintain Open Space and stormwater areas	< \$1,762	\$1,682
Cost to clean public toilets across shire (Total of 11)	< \$280,962	\$183,000
Annual cost per Ha to maintain Recreation Parks	< \$2,012	\$3,109
Percentage of Plans of Management reviewed by date	> 100 %	100 %
Amount of Grant funding received annually for Parks and Open Spaces	> \$150,000	\$1,618,000
Weeds monthly and quarterly reporting (performed in accordance	> 100 %	100 %
with the Biosecurity Act 2015 (NSW) submitted on time to NSW		
Department of Primary Industries		

Effectiveness Measure	2021/2022	YTD
`Doing the right things`	Estimated	
Hours of the Shire's sports field bookings and utilisation	> 2,000 Hours	1,796 Hours
Customer satisfaction with level of service provided at parks,	> 75 %	83 %
recreation and sporting facilities		
Percentage of property inspected that had applied effective weed	> 80 %	79 %
management		

Workload Measure	2021/2022 Estimated	YTD
Number of hectares of sports fields maintained	15 Hectares	15 Hectares
Number of hectares of recreational areas maintained	38 Hectares	38 Hectares
Number of hectares of open spaces maintained	221 Hectares	221 Hectares
Number of roadside hectares inspected for noxious weeds	> 10,000	13,864
Number of individual properties inspected by Council's Weed Officers	> 800	145
Number of weed management education programs delivered	> 5	2

Parks and Open Spaces – 2021/2022 Capital Works Program

Capital Work	Budget	YTD	Projected	%	Progress
Description 700231 - P&OS	Adopted	0	169,000	Completed	Council are queting the
	168,000	U	168,000	10 %	Council are quoting the
Capex - Wee Waa					design of a cotton ball
- CBD Upgrade					construction in the
(VPA) (carryover					roundabout in front of the
2020/2021)					Imperial Hotel.
700069 - P&OS	3,310	2,545	3,310	95 %	Council has installed the
Capex - Pilliga -					equipment and is awaiting
Anzac Park -					final invoices to closeout the
install new					project.
playground					
equipment					
(carryover					
2018/19)					
700070 - P&OS	40,000	40,962	40,000	95 %	Council has installed all the
Capex - Pilliga -					equipment and is awaiting
Anzac Park -					final invoices to closeout the
install shade					project.
shelter (carryover					
2018/19)					
700072 - P&OS	61,710	34,876	61,710	95 %	Council has installed the
Capex - Pilliga -					toilet block with last stage of
Rural Transaction					the power to the septic
Centre - replace					system to be connected in
amenities					Quarter 3 2022 to complete
(carryover					the project. Due to storms in
2018/19)					the area, the technician has
					not been available to connect
					the power prior to January
					2022.
721031 - P&OS	22,828	14,555	22,828	85 %	Planning and equipment for
Capex - Pilliga -	,		•		the sports area has been
Sports Precinct					completed with minor works
Planning					required for the sports
(carryover					equipment to be installed.
2020/2021)					
721035 - P&OS	0	0	0	95 %	The pathway has been
Capex - Narrabri -					installed with minor works
Collins Park Main					and signage to be completed.
Gate Shared					This project was combined
Pathway					with the Narrabri Creek
(carryover					Shared Pathway Stage Four
2020/2021)					Tender.
2020/2021)					render.

Carrital Marts	Dudmat	VTD	Dusiantad	9/	Ducanag
Capital Work Description	Budget Adopted	YTD	Projected	% Completed	Progress
721043 - P&OS Capex - Mt Kaputar - Signage and Shelter (Kaputar Road SR5) (carryover 2020/2021)	24,037	7,532	24,037	70 %	The carpark and rock landscaping has been completed with the installation of the shelter completed the sign and seating and sealing of the parking bay to be installed early in Quarter 3 2022.
722015 - P&OS Capex - Tourism Hub	2,400,000	16,092	2,400,000	25 %	November 2021. Finalised detailed plans for Stage 1 were delayed due to the November 2021 Flood Event and are due for completion in Quarter 4 2022.
722016 - P&OS Capex - Renewals Program	60,000	0	60,000	5 %	Council has contacted contractors for quotes due to travel restrictions this has slowed progress. Quotes should be submitted by late December 2021.
721028 - P&OS Capex - Narrabri - Collins Park - Grandstand Renewal (Carryover)	258,700	0	258,700	10 %	Council has received 1 quotation and is waiting on the second from contractors.
722017 - P&OS Capex - Sporting Fields Renewals Program	177,000	14,400	177,000	10 %	Sports field lighting quotes are being sourced. Awaiting the decrease in travel restrictions to assist in finalising the procurement process.
721063 - P&OS Capex - Pilliga - Pilliga Park Improvements (Grant Funded - LRCI)	50,000	32,824	50,000	90 %	Concrete slab and footings have been installed and Electric BBQ purchased the shade shelter frame is installed and roof will be lined in late November due to rain delays. Finalisation of signage and power connection is due Quarter 3 2022 to complete the project. Due to storms in the area, the technician has not been available to connect the power prior to January 2022.

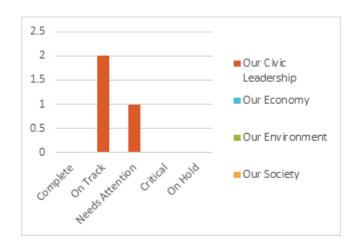
Capital Work	Budget	YTD	Projected	%	Progress
Description	Adopted			Completed	
700419 - P&OS	60,376	79,625	60,376	75 %	Concrete foundations laid
Capex - Bellata -					and connecting pathways
Drought Stimulus					completed. Slabs for the
Multi-Purpose					seating areas completed.
Court (DCP2					Awaiting installation of
Funded)					synthetic court turf and
(carryover					fencing in Quarter 3 2022.
2020/2021)					
700058 - P&OS	0	108,101	0	5 %	This project has been
Capex - Bellata -					included into the carpark
Bellata Oval -					caravan turning circle grant
Replace Wire					funded project.
Fence (DCP2					
Funded)					
(Carryover					
2020/2021)					
700421 - P&OS	0	108,101	120,000	100 %	The pathway has been
Capex – Narrabri					installed. This project was
Creek Shared					combined with the Collins
Pathway Stage 4					Park Main Gate Shared
(DCP2 Funded)					Pathway.
(carryover					
2020/2021)					
Total:	3,325,961	351,512	3,445,961		

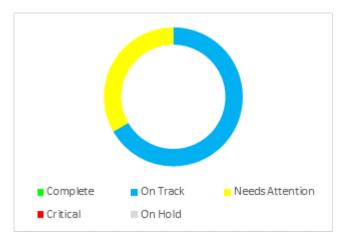
Projects and Assets - Actions

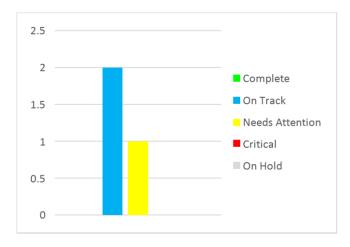
Progress by Theme – December 2021

Theme	Complete	On Track	Needs Attention	Critical	On Hold	Total
Our Society	0	0	0	0	0	0
Our Environment	0	0	0	0	0	0
Our Economy	0	0	0	0	0	0
Our Civic Leadership	0	2	1	0	0	3
	0	2	1	0	0	3









Actions	Target	Status	Progress	%
4.3.3.1 - Review Project	30/06/2022	On Track	This project remains on track and is	50 %
Management Strategy			expected to be submitted for Council	
and Policy.			endorsement in early 2022.	
4.3.3.5 - Explore	30/06/2022	On Track	This item is complete.	100 %
opportunities with				
private suppliers/				
contractors to partner in				
civil infrastructure				
projects and				
maintenance.				
4.4.2.11 - Review Asset	30/06/2022	Needs	Council's Asset Management Strategy and	10 %
Management Strategy		Attention	Asset Management Policy will be reviewed	
and Policy annually.			in 2022.	
-				

Projects and Assets – Key Performance Measures

Efficiency Measure	2021/2022	YTD
`Doing things right`	Estimated	
Financial reports for Infrastructure New South Wales, Roads &	100 %	50 %
Maritime Services, Roads to Recovery, etc. projects are forwarded by		
the due date		

Effectiveness Measure	2021/2022	YTD
`Doing the right things`	Estimated	
Number of legislative and/or Policy breaches relating to tendering	0	0
Contract Progress Claims are checked and processed within the	100 %	50 %
stipulated time		

Workload Measure	2021/2022	YTD
	Estimated	
Number of new construction and plant contracts processed	> 10	1
Number of current annual contracts managed (Unit Rate Panel Type	> 9	10
Contracts)		
Number of new Assets created for associated Capital Works Projects	> 110	0
Asset inspections work schedules developed for services with	> 4	10
maintenance schedules		
Number of Capital Works Projects documented as per Project	> 85 %	12 %
Management Framework		

Projects and Assets – 2021/2022 Capital Works Program

Capital Work	Budget	YTD	Projected	%	Progress
Description	Adopted			Completed	
721049 - Projects	31,912	0	31,912	0 %	Yet to commence.
Capex - TechOne					
Quality					
Management					
System					
Implementation					
Total:	31,912	0	31,912		

Sewerage Services – Key Performance Measures

Efficiency Measure `Doing things right`	2021/2022 Estimated	YTD
Percentage of water treated to water delivered	> 28 %	61 %

Effectiveness Measure	2021/2022	YTD
`Doing the right things`	Estimated	
Reduction in number of main breaks and chokes (blockages)	< 144	17
Meeting compliance requirements	100 %	90 %
Respond/rectify reported chokes within 3 hours	> 90 %	100 %

Workload Measure	2021/2022	YTD
	Estimated	
Sewerage collection, treatment and disposal	996,000 Kilolitre	270,289 Kilolitre
Average Annual Sewerage collection per connection (kL/connection)	252 Kilolitre	33 Kilolitre
Total number of connections	> 3,960	4,071
Total length of pipes maintained	120 Kilometres	120 Kilometres

Sewerage Services – 2021/2022 Capital Works Program

Capital Work Description	Budget Adopted	YTD	Projected	% Completed	Progress
722035 - Sewer Capex - CCTV Equipment	20,000	60,556	61,000	100 %	CCTV equipment will enable assessment of sewer mains at a reduced cost to Council. Suitable equipment identified. Equipment purchased, delivered and training received to staff. Equipment operational.
722036 - Sewer Capex - Narrabri STP Options Study	200,000	0	40,000	20 %	The Sewerage Treatment Plant at Narrabri is approaching its treatment capacity and infrastructure at the plant is showing noticeable signs of deterioration. Number of different options available for Narrabri Sewerage Treatment, requiring an options study to identify the most appropriate course of action. Number of reports done by Consultants done within last few years, with current growth rates and future projections remaining before ultimate options study can commence. There are some dependencies upon major strategic projects happening locally, including the development of the IWCM and major precincts. Clarification of timeframes for this data to occur within Quarter 3 2022.

Capital Work	Budget	YTD	Projected	%	Progress
Description	Adopted		•	Completed	
722037 - Sewer Capex - Narrabri Sewer Mains Replacement	200,000	0	100,000	20 %	There are localised points within the Narrabri sewer scheme that experience higher number of sewer chokes and service interruptions. These have been identified for upgrades. Scope of works to be determined and procurement finalised early Quarter 3 2022. Local Government Procurement schedule of rates contract identified to undertake works. Works to commence Quarter 3 2022.
722038 - Sewer Capex - Narrabri Zimmerman Street Pump Station Upgrade	70,000	0	70,000	10 %	The Zimmerman Street sewer pump station is experiencing pumping issues due to mechanical failures within the pump station. Awaiting quote from second contractor before completing procurement. Quotes and scoping to be completed in early Quarter 3 2022. Works scheduled to commence in Quarter 3 2022.
722039 - Sewer Capex - Wee Waa - Sewer Mains Replacement	150,000	0	109,000	25 %	There are localised points within the Wee Waa sewer scheme that experience higher number of sewer chokes and service interruptions. These have been identified for upgrades. Scope of works to be determined and procurement finalised early Quarter 3 2022. Local Government Procurement schedule of rates contract identified for procurement. Works to commence Quarter 3 2022.

Capital Work	Budget	YTD	Projected	%	Progress
Description	Adopted	_		Completed	
722040 - Sewer Capex - Wee Waa - Installation of Sewer Grinder Pumps	100,000	0	100,000	20 %	Grinder pumps that can self- clear blockages within the pump are to be installed within outlet well of Wee Waa sewer treatment plant. This will help reduce incidences of maintenance as well as reduce health and safety risks of accessing pump well. Quotes obtained. Seeking clarification on quotes from contractors to ensure suitable scope of works. Works to commence within Quarter 3 2022.
700129 - Sewer Capex - Telemetry Upgrades	6,117	0	6,117	15 %	Upgrade is to incorporate new infrastructure into the system, increase useability and better allow for on line monitoring and remote control of sewer plant and instruments. Observed during floods that there are level and calibration issues with current programming causing operational issues in sewer pump stations. Associated flow sequencing, calibration and upgrading of pumping regimes associated with background programming identified as works. These to be commenced in Quarter 3 2022.
700120 - Sewer Capex – Boggabri - Sewerage Treatment Works Augmentation (Carry over 2020/2021)	600,000	49,635	600,000	100 %	Minor rectification works completed during the warranty period to increase longevity of the asset. Closeout completed. Project completed, awaiting final invoices.
700124 - Sewer Capex – Narrabri - Pump Stations Improvement Works (Carry over 2020/2021)	30,000	28,785	30,000	100 %	Safety improvement works completed at the sewer pump stations. Works included the installation of handrails and signage. Project completed.

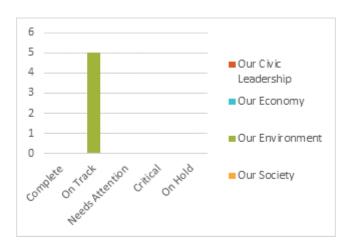
Capital Work	Budget	YTD	Projected	%	Progress
Description	Adopted			Completed	
700126 - Sewer	50,000	15,668	50,000	100 %	Minor rectification works
Capex – Wee Waa					completed during the
– Sewerage					warranty period to increase
Treatment Works					longevity of the asset.
Augmentation					Closeout completed. Project
(Carry over					completed, awaiting final
2020/2021)					invoices.
Total:	1,426,117	154,643	1,426,117		

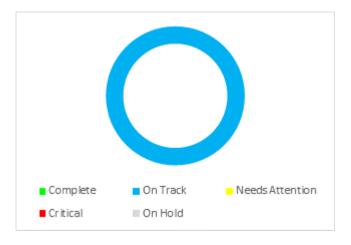
Solid Waste Management Services - Actions

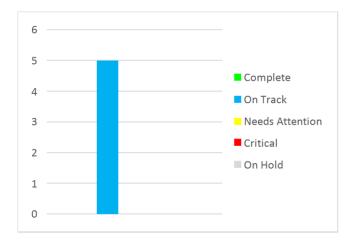
Progress by Theme – December 2021

Theme	Complete	On Track	Needs Attention	Critical	On Hold	Total
Our Society	0	0	0	0	0	0
Our Environment	0	5	0	0	0	5
Our Economy	0	0	0	0	0	0
Our Civic Leadership	0	0	0	0	0	0
	0	5	0	0	0	5









Actions	Target	Status	Progress	%
2.3.2.15 - Develop,	30/06/2022	On Track	Draft document completed.	60 %
implement and adopt a			Formulating a questionnaire for further	
Waste Management			community consultation. New Service trial commenced on	
Strategy for the Shire.				
2.3.2.16 - Implement a	30/06/2022	On Track	03/01/2022 in line with the draft document. Long Term landfill Strategy has been	50 %
long term strategy for	30/00/2022	Offitack	completed and approved by the EPA.	30 %
the Narrabri Landfill.			Implementation has commenced with the	
the Narrabii Landiii.			construction of cell 1 to start on	
			10/01/2022. A report for the purchase of	
			the neighbouring land to go before MANEX	
			in December 2021.	
2.3.2.2 - Seek funding to	30/06/2022	On Track	17 projects identified and included in Draft	50 %
improve the current			20 Year Shire Waste Strategy.	
waste infrastructure to			\$144,000 application submitted to the	
allow an increase in			Resources For Regions - Round 8 in July	
separation at source and			2021.	
recycling rates for			Grants Team and Development Team	
households, business			working with Waste Team for funding	
and industry.			opportunities for the remaining projects	
			identified.	
2.3.2.6 - Support local	30/06/2022	On Track	The Draft 20 Year Shire Waste Strategy	50 %
industries on			Actions includes stakeholder engagement	
implementing a waste			for future waste separation projects.	
minimisation program				
that involves the use of			The Waste Team is currently working with	
more efficient			local businesses include Plastics Australia	
manufacturing processes,			Narrabri, Challenge Recycling Narrabri,	
better and recycled			Namoi Cotton Wee Waa and Narrabri	
materials to reduce the			Bakery.	
production of waste.			Constitution of the second	
			Council's Manager Solid Waste is part of a	
			Northern Inland Regional Waste Group	
			working panel to implement and plan for	
			material flow following the completion of a	
			Regional material Flow Analysis.	

Actions	Target	Status	Progress	%
2.3.2.8 - Conduct	30/06/2022	On Track	An ongoing investigation into	50 %
educational programs for			contamination of comingled kerbside	
community members on			collection is underway to address ongoing	
the effects on kerb side			issues.	
collection contamination.			The findings of this investigation will be	
			used to educate the community and	
			stakeholders to address the issue.	
			COVID-19 continues to hamper the school	
			education process.	
			Asbestos, Community Recycling Centre,	
			DrumMuster and the house chemical clean-	
			out topics have been updated on the	
			Council page and social media sites.	
			Northern Inland Regional Waste Group in	
			partnership with the NSW EPA have	
			developed a material flow analysis for the	
			region which is waiting on Council signature	
			publication and public viewing.	
			Cleanaway Education Plan current under	
			review by Council.	

Solid Waste Management Services – Key Performance Measures

Efficiency Measure	2021/2022	YTD
`Doing things right`	Estimated	
Cost per tonne to operate Council waste disposal facilities	< \$110	\$100
Zero breaches of EPL Licence requirements for Narrabri Landfill site	< 0	0
Percentage of recycling bin contamination	< 20 %	19 %

Effectiveness Measure `Doing the right things`	2021/2022 Estimated	YTD
Percentage of waste diverted from Landfill originating from kerbside collection	> 46 %	82 %
Number of written valid complaints per annum of waste services	< 5	0
Tonnes of Waste Recycled	> 950 Tonnes	581 Tonnes

Workload Measure	2021/2022	YTD
	Estimated	
Number of residential premises presenting for kerbside collections per	> 4,308	4,308
week		
Number of days Narrabri Landfill open	> 360	183
Delivery of face to face waste minimisation program	> 5	4
Attendance at Northern Inland Regional Waste (NIRW) and Cleanaway	> 7	2
contract group meetings		
Tonnes of Organic Waste Collected	> 2,400 Tonnes	2,429 Tonnes

Solid Waste Management Services – 2021/2022 Capital Works Program

Capital Work Description	Budget Adopted	YTD	Projected	% Completed	Progress
700027 - Waste Capex - Narrabri Landfill - Construction of a New Cell (carryover 2020/2021)	1,800,000	1,840	2,365,000	50 %	Tender awarded and management plans received from Synergy Resource Management. Mobilization for plant and material to commence on 10/01/2022. Construction Quality Assurance Engineer engaged by Council. Leachate Management Plan under review by the EPA. Landfill Environmental Management Plan and Soil & Water Management completed and approved by the EPA. Construction to commence on Cell 1 from 10/01/2022.
700343 - Waste Capex - Narrabri Landfill - Improvements (carryover 2020/2021)	50,397	37,600	50,397	50 %	Leachate Management Plan under review by the EPA. Landfill Environmental Management Plan and Soil & Water Management Plan completed. Ground water channel system maintenance commenced at Narrabri Waste Management Facility by Council's Waste Team.
Total:	1,850,397	39,440	2,415,397		

Swimming Pools – Key Performance Measures

Efficiency Measure `Doing things right`	2021/2022 Estimated	YTD
Percentage of water quality compliance with NSW Health Regulations	> 100 %	100 %
Operational cost per patron at Boggabri is maintained below \$15 per patron	< \$11	\$22
Operational cost per patron at Narrabri is maintained below \$15 per patron	< \$7	\$47
Operational cost per patron at Wee Waa is maintained below \$15 per patron	< \$8	\$22

Effectiveness Measure	2021/2022	YTD
`Doing the right things`	Estimated	
Number of Membership passes increased on previous year	> 5 %	26 %
Number of events held at the Narrabri Aquatic Centre Multi-Function	> 5 %	67 %
Room increased on previous year		
Number of written complaints relating to health, safety or customer	< 10	0
service		

Workload Measure	2021/2022 Estimated	YTD
Number of patrons accessing the pools - Boggabri	> 9,000	2,385
Number of patrons accessing the pools - Narrabri	> 47,000	16,203
Number of patrons accessing the pools - Wee Waa	> 11,850	2,147
Number of Learn to Swim classes offered at Boggabri, Narrabri and	> 550	55
Wee Waa pools		

Swimming Pools – 2021/2022 Capital Works Program

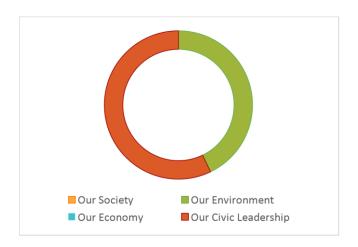
Capital Work	Budget	YTD	Projected	%	Progress
Description	Adopted	60.040	7.1.470	Completed	5
721020 - Pools Capex - Boggabri - Chemical Dosing Upgrades (carryover 2020/2021)	74,172	60,942	74,172	50 %	Dosing shed has been constructed and Acid and chlorine bunted tanks have been installed.
721021 - Pools Capex - Boggabri - Building Improvements & Asbestos Removal (carryover 2020/2021)	21,040	18,978	21,040	95 %	Asbestos removed and wall linings replaced minor works to the office and change room to be completed.
722010 - Pools Capex - Narrabri - 50m Pool - Replace 3x Sand Filters	80,000	0	80,000	5 %	Quotation is being source for installation at the end of the season.
722011 - Pools Capex - Narrabri - Tile Replacement in Pool Shell	18,000	17,885	18,000	100 %	Tiles and expansion joints have been replaced project is completed.
722012 - Pools Capex - Wee Waa - Paint Shell and Surrounds	15,000	13,836	15,000	95 %	The pool shell has been painted and surrounding concrete wet area minor patches will be completed through the season.
722013 - Pools Capex - Boggabri - Paint Shell and Surrounds	15,000	6,891	15,000	0 %	Boggabri pool shell and surrounds are scheduled for painting at the end of the season in early April 2022.
722014 - Pools Capex - Narrabri - Replace Indoor Heat Mats	30,000	0	30,000	50 %	Heat mats have been ordered and will be installed within the next few months due to travel restriction and availability of contractors.
721025 - Pools Capex – Wee Waa – Chemical Dosing (carryover 2020/2021)	7,034	0	7,034	100 %	New chemical dosing units and self-bunded acid unit installed. Project completed in September 2021.

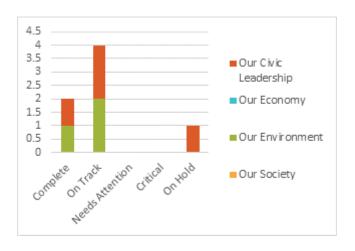
Capital Work	Budget	YTD	Projected	%	Progress
Description	Adopted			Completed	
721026 - Pools Capex – Wee Waa – Replace Asbestos Lining (carryover	31,710	31,710	31,710	100 %	Removed all asbestos from all public amenities buildings at the Wee Waa Pool. Replaced with Colourbond. Project completed in July 2021.
2020/2021)					
721019 - Pools Capex - Narrabri - Aquatic Pool Tile Replacement (Carryover 2020/2021)	0	495	0	100 %	Works completed in 2020/2021. Remaining invoices receipted and expedited in Quarter 1 2022.
Total:	291,956	150,735	291,956		

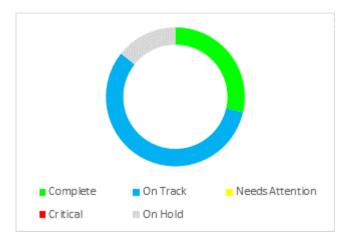
Transport Services - Actions

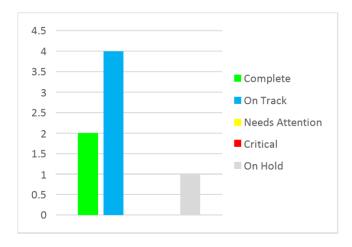
Progress by Theme – December 2021

Theme	Complete	On Track	Needs Attention	Critical	On Hold	Total
Our Society	0	0	0	0	0	0
Our Environment	1	2	0	0	0	3
Our Economy	0	0	0	0	0	0
Our Civic Leadership	1	2	0	0	1	4
-	2	4	0	0	1	7









Actions	Target	Status	Progress	%
2.1.3.18 - Review existing maintenance program to ensure it incorporates regular maintenance of footpaths, shared paths and on road cycle facilities.	30/06/2022	On Track	Continual inspection and maintenance of footpaths and cycleways are undertaken by Roads staff across the Shire.	50 %
2.2.1.4 - Facilitate and support the Local Emergency Management Committee.	30/06/2022	On Track	Support is offered in the capacity of Deputy LEMO, stepping in for the LEMO when they are unavailable. Quarterly LEMC meeting have been attended as well as fortnightly LEMC COVID-19 meetings. Significant support was also given in recent flood emergency (November-December 2021).	50 %
2.4.4.1 - Council's gravel pits are operated and maintained in an environmentally compliant manner.	30/06/2022	On Track	Council gravel pits are operated and maintained to an environmentally friendly standard. Review of the management system is currently underway, which will also help to address any environmental considerations.	50 %
4.2.1.3 - Continually review the condition of the road network to reassess the amount of backlog and lifecycle costing required.	30/06/2022	On Track	Review of road conditions are undertaken on a regular basis. A whole network condition assessment is due in 2022 that will help identify the overall conditions and aid in developing the strategic asset management plans.	50 %
4.3.3.6 - Maintain a tier 1 qualified/accredited contractor for Road Construction.	30/06/2022	Complete	This item is complete. Accreditation has been obtained and NSC has Transport for NSW R2 prequalification.	100 %
4.4.1.1 - Determine a satisfactory level of service for the transport network that is acceptable by the community within budgetary constraints.	30/06/2022	On Track	Significant work has been completed on reclassification of the road network, which will form the basis for levels of service. A whole network condition assessment is due in 2022 (after flood rectification works) and will aid in developing a strategic asset management plan.	40 %
4.4.1.2 - Develop a Rural Roads Maintenance Strategy.	30/06/2022	On Hold	This will go hand in hand with the level of service documentation and will be completed after the reclassification has been finalised.	0 %

Transport Services – Key Performance Measures

Efficiency Measure `Doing things right`	2021/2022 Estimated	YTD
Cost per kilometre of grading roads	< \$500	\$1,000

Effectiveness Measure	2021/2022	YTD
`Doing the right things`	Estimated	
Completing road inspection following public complaint and	> 80 %	70 %
lodgement of CRM within 48 hours.		

Workload Measure	2021/2022	YTD
	Estimated	
Transport for NSW State Highways Maintained	165 Kilometres	165 Kilometres
Regional Roads Maintained	168 Kilometres	168 Kilometres
Collector Roads Maintained	416 Kilometres	416 Kilometres
Local Access Roads Maintained	1,561 Kilometres	1,561 Kilometres
Narrabri Streets Maintained	91 Kilometres	91 Kilometres
Wee Waa Streets Maintained	30 Kilometres	30 Kilometres
Boggabri Streets Maintained	35 Kilometres	35 Kilometres
Village Streets Maintained	20 Kilometres	20 Kilometres

Transport Services – 2021/2022 Capital Works Program

Capital Work	Budget	YTD	Projected	% Completed	Progress
Description 700102 - Roads	Adopted 27,520	0	27,520	Completed 10 %	A contactor has been
Capex - Bullawa	,		,		engaged to undertake the
Creek Bridge SR6					Geotechnical investigation
Eulah Creek Road					and was scheduled for 2021,
- Concept,					however was delayed due to
Geotechnical (carryover					the weather and rising creek levels. Grant funding for the
2020/2021)					replacement bridge was
, ,					successful.
700314 -	150,000	5,944	150,000	10 %	Works were scheduled to
Stormwater					commence at Trevena Lane
Capex -					Floodway, many during
Stormwater Renewals					Quarter 3 2021 and Quarter 4 2021. Continual wet weather
(carryover					and the flowing creek
2020/2021)					delayed commencement. The
					project is now scheduled to
					commence in Quarter 3 2022
					after the harvest period to
					avoid disruption to grain traffic in the area.
700306 - Roads	641,758	202,563	641,758	100 %	Works are completed.
Capex - Shire					·
Road Reseals					
700096 - Roads	439,038	14,518	439,038	0 %	J 1
Capex - Culgoora					public road gazettal to be finalised. Project is now
Road (SR30) Upgrade					deferred to Quarter 3 2022.
(Carryover					deferred to Quarter 5 2022.
2020/2021)					
700307 - Roads	50,000	0	50,000	0 %	Works scheduled to
Capex - Town					commence in January 2022.
Streets					
Rehabilitation 700309 - Roads	334,498	2,117	334,498	5 %	Contractor has been engaged
Capex - Town	334,430	۷,۱۱۱	JJ4,430	3 /0	and works are scheduled as
Streets Reseal					part of the overall sealing
					program. Works have already
					commenced on Shire Roads.
					Town Street reseals to
					commence by February 2022.

Capital Work	Budget	YTD	Projected	%	Progress
Description	Adopted		. rojectou	Completed	1 1 3 1 1 2 3
700405 - Roads capex - Flood Damage Restoration (Flood Event 8-2- 2020)	3,700,000	142,351	3,700,000	30 %	Works are progressing well on the IRW works and the REPA claim has been finalised and works can now be completed. An extension has been granted for the completion of these works, due to the additional flood events in the Shire.
721037 - Roads Capex - Spring Creek Bridge Replacement (carryover 2020/2021)	78,931	356,969	500,000	100 %	Construction has been completed and opened to traffic.
721038 - Roads Capex - Narrabri - Collins, Hogan, Lietch Ovals Access Roads (carryover 2020/2021)	50,000	0	50,000	0 %	Works have been deferred until 2022/2023, following significant damage from the November 2021 flood event.
721040 - Stormwater Capex - Narrabri Aquatic Centre - Replace Discharge System (carryover 2020/2021)	25,580	0	25,580	25 %	Investigation works have been completed and are awaiting follow up works to commence in 2022.
700198 - Roads Capex - Pilliga Road (MR127) Rehab (REPAIR/Block) (carryover 2020/2021)	112,032	177,091	112,032	100 %	Project completed after facing numerous delays due to significant adverse weather.
721041 - Roads Capex - Killarney Gap Road (MR133) - Rehabilitation (next stage)	800,000	5,394	800,000	0 %	Project scheduled to commence in Quarter 3 2022.
722018 - Roads Capex - Pilliga Road (MR127) Upgrade	2,000,000	0	2,000,000	0 %	Works are scheduled to commence in Quarter 3 2022. Funding was approved in January 2022.

Capital Work	Budget	YTD	Projected	%	Progress
Description	Adopted			Completed	
722019 - Roads Capex - Regional Roads Reseals	141,000	924	141,000	100 %	Works completed. Awaiting final invoices to close out the project.
722020 - Roads Capex - Millie Road (SR1) (6.5km)	3,605,340	2,375	3,605,340	0 %	Construction works are set to commence in Quarter 3 2022
722021 - Roads Capex - Seal Harparary Road (SR11) to Browns Lane Intersection	1,000,000	124,735	1,000,000	10 %	Survey equipment procurement and survey component of the project was completed in Quarter 2 2022. Road construction component has been deferred to 2022/2023, following the November 2021 flood event.
722022 - Roads Capex - Culgoora Road (SR30) Rehabilitation	1,300,000	416,639	1,300,000	50 %	Project consists of 3 stages. Stage 1 has been completed and stage 2 has commenced and scheduled to be completed by March 2022.
721059 - Roads Capex - Wave Hill Road (SR18) Upgrade (VPA)	652,000	504,719	652,000	100 %	Construction works have been completed. Whole 1.5 km of road upgraded from gravel to sealed in Quarter 1 2022.
722023 - Roads Capex - Shire Roads Resheets	737,588	169,777	737,588	20 %	Some works have been completed on SR108 Logans Lane and SR230 Glencoe Road. Remaining resheeting program to be undertaken following the IRW Flood damage works.
722024 - Roads Capex - Shire Roads Rehabilitations	237,588	0	237,588	0 %	Project has been deferred to 2022/2023 due to November 2021 flood event.
722025 - Roads Capex - Doreen Lane Rehabilitation	1,824,382	0	1,824,382	0 %	Project has been deferred until 2022/2023, following the November 2021 flood event.
721057 - Roads Capex - Replace Boston Street Bridge	3,200,000	49,486	3,200,000	10 %	Contract has been awarded to Saunders Civilbuild and work has commenced on the design.

Capital Work	Budget	YTD	Projected	%	Progress
Description	Adopted			Completed	
721045 - Roads Capex - West Precinct	3,000,000	110,771	3,000,000	50 %	Works on the rehabilitation of Old Newell Highway have been completed. Council are still awaiting approval for the level crossing to be reopened from John Holland Rail.
722026 - Roads Capex - Footpath (Selina & Guest Streets)	200,000	0	200,000	0 %	Works not yet commenced. Works scheduled to commence in February 2022 pending contractor availability.
722027 - Roads Capex - Tullamullen Bridge and Green Hills Quarry Design and Investigation	200,000	0	200,000	10 %	Investigation work has commenced and involved parties have been approached. Council are currently working through the required approvals.
700310 - Footpaths Capex - Renewals	210,603	326,597	210,603	50 %	George Street, Wee Waa shared path completed December 2022. Works on Dangar Street, Narrabri are yet to commence and are scheduled for February 2022 pending contractor availability
700410 - Roads Capex - Carinya Road (SR143) Upgrade	266,720	64,930	266,720	100 %	Project complete.
700101 - Roads Capex - Boston Street Bridge - Concept & Geotechnical	26,935	26,935	0	100 %	Concept design and geotechnical analysis completed. Contract has been awarded.
700372 - Roads Capex - Narrabri Maitland Street Road Surface Replacement (Carryover 2020/2021)	0	48,765	0	100 %	Works completed in 2020/2021. Remaining invoices receipted and expedited in 2021/2022.

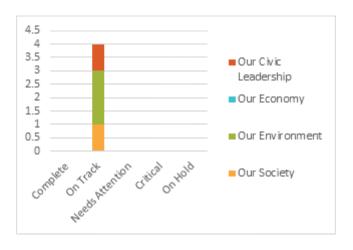
Capital Work	Budget	YTD	Projected	%	Progress
Description	Adopted			Completed	
700391 - Roads	0	24,905	24,905	100 %	Works completed in
Capex - Horse					2020/2021. Remaining
Arm Creek Bridge					invoices receipted and
Replacement					expedited in 2021/2022.
(Carryover					
2020/2021)					
721058 - Roads	0	1,582,281	0	25 %	Repairs being conducted as
Capex - Flood					time and staff resources
Damage (March					permits. An extension has
2021)					been granted for the
					completion of these works,
					due to the additional flood
					events in the Shire.
722048 - Roads	0	416,046	0	10 %	Repairs being conducted as
Capex - Flood					time and staff resources
Damage					permits. Claims lodged as
(November 2021)					encountered. Damage
					assessments to be finalised in
721005	0		245 501	0.0/	January 2022.
721065 –	0	0	345,591	0 %	Funding secured. Works to
Footpath Capex – Wee Waa –					commence in Quarter 3 2022
11001110					weather permitting.
George Street Shared Pathway					
(Grant Funded					
Transport for					
NSW)					
Total:	24,984,578	4,776,831	25,776,143		<u> </u>

Water Services - Actions

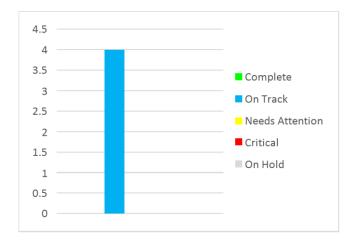
Progress by Theme – December 2021

Theme	Complete	On Track	Needs Attention	Critical	On Hold	Total
Our Society	0	1	0	0	0	1
Our Environment	0	2	0	0	0	2
Our Economy	0	0	0	0	0	0
Our Civic Leadership	0	1	0	0	0	1
	0	4	0	0	0	4









Actions	Target	Status	Progress	%
1.4.1.2 - Facilitate and	30/06/2022	On Track	Dams at capacity due to wet weather, as a	50 %
support the continued			result maintaining pumping to Narrabri	
operation of the			Creek. Irrigation conducted during	
Federation Farm share			December 2021 restored some capacity	
farming agreement.			within storage dams. Irrigation scheduled	
			for 2022, which projects a return to regular	
			pumping of effluent to Federation Farm.	
			Environmental management plan to be	
			reviewed and amended to reflect	
			monitoring for salient parameters including	
			groundwater impacts and impacts upon soil	
			sodicity as identified within Pollution Impact	
			Study.	
2.3.3.7 - Engage with the	30/06/2022	On Track	Narrabri water customers have given	10 %
Community on the			feedback to Council regarding potential	
subject of a treated			improvements to aesthetic quality of water	
water supply.			provided within Narrabri's reticulated water	
			scheme. To gauge the community's appetite	
			for construction of a new water treatment	
			plant to address these issues, Council will	
			obtain feedback from the community via	
			engagement conducted for the review of	
			the Community Strategic Plan to inform	
			next steps if any. Concept options will be	
			investigated for a water treatment plant to	
			address aesthetic issues for Narrabri water	
			to inform an engagement and	
			communication plan for the consultation to	
			build a water treatment plant for Narrabri	
			water customers. Concept scoping for a	
			water plant will begin in Quarter 3 2022.	

Actions	Target	Status	Progress	%
2.4.3.1 - Monitor and record water quality performance and identify trends to ensure Safe Drinking Water Guidelines are met. Develop and Maintain record and reporting for the data.	30/06/2022	On Track	Council has an obligation to produce safe drinking water in line with the Drinking Water Management System, with water complying with the Australian Drinking Water Guidelines. This is regularly conducted within all the drinking water schemes within Council to check for disinfection levels and to ensure compliance with guidelines. Have been working with NSW Health and consultants Bligh Tanner to produce the 2020/2021 Drinking Water Management System report with the draft report completed. This is due to be submitted by the end of Quarter 3 2022. Bligh Tanner has also been engaged to conduct a risk assessment workshop of the DWMS. This was due to be conducted at the beginning of December 2021 and has been postponed as a result of flooding and COVID-19. Risk workshop to be rescheduled for Quarter 3 2022. No exceptions to report for December 2021 from Council's Critical Control Points as part of the DWMS.	50 %
4.3.1.3 - Ensure accuracy of linear water and waste water assets in the asset information system.	30/06/2022	On Track	Council requires up to date asset records and locations for linear water and sewer mains in order to more effectively and efficiently provide water and sewer services to customers. With the appointment of a new assets engineer in Council there is an increased ability to capture this information and record it appropriately within the Asset Management System. Water Section is working with Assets Engineer to undertake this as part of updating Asset Management System in Tech1 and undertaking Fair Value assessment in 2022. During the closeout of defects for the Narrabri Water Augmentation project locations of some water mains constructed have been clarified and asset details to be included within asset system as part of this project. Procedures for asset registering for new projects to be reviewed and updated to ensure accuracy of asset records for linear water and sewer infrastructure.	15 %

Water Services – Key Performance Measures

Efficiency Measure	2021/2022	YTD
`Doing things right`	Estimated	
Unaccounted for Water (losses/leaks/flushing)	< 20 %	21 %

Effectiveness Measure	2021/2022	YTD
`Doing the right things`	Estimated	
Reduction in Customer Service Requests (CSRs) - Water quality related	< 80	9
to Iron and Manganese		
Reduction in Customer Service Requests (CSRs) - Water pressure	< 60	6
Reduction in water mains breaks	< 165	14

Workload Measure	2021/2022	YTD
	Estimated	
Volume of water abstracted and distributed (kL)	3,545 Kilolitres	565,994
		Kilolitres
Average volume of water supplied to each customer (kL/connection)	420 Kilolitres	47 Kilolitres
Total number of connections	> 4,470	4,732
Total length of pipes maintained	168 Kilometres	168 Kilometres

Water Services – 2021/2022 Capital Works Program

Capital Work Description	Budget Adopted	YTD	Projected	% Completed	Progress
722030 - Water Capex - Boggabri - Water Mains Renewals	200,000	129,550	198,122	20 %	Grantham Street completed. Remaining scope of works to be determined and procurement finalised early Quarter 3 2022. Schedule of rates contract expired and exploring procurement options via Local Government Procurement. Works likely to commence Quarter 3 2022.
722031 - Water Capex - Narrabri - Water Mains Renewals	350,000	0	350,000	10 %	One line identified in Fitzroy Street for priority upgrade for water pressure and water quality. Scope of works to be determined and procurement finalised early Quarter 3 2022. Schedule of rates contract expired and exploring procurement options via Local Government Procurement. Works likely to commence Quarter 3 2022.
722032 - Water Capex - Wee Waa - Water Mains Renewals	150,000	0	150,000	10 %	One line identified in Boolcarrol Street for priority upgrade for water pressure, Scope of works to be determined and procurement finalised early Quarter 3. Schedule of rates contract expired and exploring procurement options via Local Government Procurement. Works likely to commence Quarter 3 2022.

Capital Work	Budget	YTD	Projected	%	Progress
Description	Adopted			Completed	
722028 - Water Capex - Operational Upgrades at Existing Facilities	250,000	0	250,000	45 %	Operational upgrades are being undertaken at the outlying water schemes to assist in bore productivity, Compound security, dosing, reservoir conditions and reliability of the water network. These works have been scoped with contractor engaged and works scheduled to commence Quarter 3 2022.
722029 - Water Capex - Chlorine Monitoring On- line	100,000	0	100,000	15 %	Council is undertaking works to automate the chlorine sampling and monitoring system as part of maintaining disinfection within the reticulated water network. This is to include automated sampling units, and online instrumentation included in the automatic samplers, as well as integration into telemetry system. This has a reliance upon the review of the Drinking Water Management System (DWMS) and associated Critical Control Points (CCPs) for disinfection levels and monitoring points. Review of DWMS and CCPs is being rescheduled due to floods expected during December meeting. DWMS review expected by January 2022, allowing scoping of locations and procurement to then be undertaken within Quarter 3 2022, with installation and commissioning completed by 30 June 2022.

Capital Work	Budget	YTD	Projected	%	Progress
Description	Adopted			Completed	
722033 - Water Capex - Wee Waa - Bore Pump Upgrade	60,000	0	60,000	15 %	Upgrading the bore pump for Wee Waa will maintain the asset life of the bore to help maintain the security of the Wee Waa water supply. Quotes are being obtained with a successful contractor to be appointed by Quarter 3 2022 and the works to be completed by the end of Quarter 4 2022.
722034 - Water Capex - Wee Waa Stop Valve Replacement	30,000	0	30,000	40 %	Maintaining stop valves in the Wee Waa water reticulation scheme helps Council maintain a reliability of service and response times for emergency repairs to water mains. This program will work to build upon the replacement program undertaken in previous years. This year's round will be scoped by Quarter 3 2022 and works completed by the end of Quarter 4 2022.
700193 - Water Capex - Wee Waa - Reservoir Roof & Access Steps	6,262	0	6,262	30 %	Roof work and access steps required for top of Alma Street Wee Waa reservoir to increase safety in access and security of water supply and water quality. Quotes have been obtained for the work with successful contractor engaged. Works to commence Quarter 4 2022.
700114 - Water Capex – Narrabri – Water Augmentation (Carry over 2020/2021)	50,000	51,878	51,878	100 %	Defects liability period completed and bank guarantees returned to contractor. Project completed.

Capital Work	Budget	YTD	Projected	%	Progress
Description	Adopted			Completed	
700188 - Water	50,000	43,050	50,000	85 %	Bore replacement finalised in
Capex –					July 2021, awaiting relocation
Gwabegar Bore					of chlorine dosing unit. New
Replacement					gas chlorine location
(Carry over					determined and contractor
2020/2021)					engaged. Contractor to
					attend site to relocate gas
					chlorine unit once Pilliga bore
					site chlorine dosing unit has
					been commissioned. Planned
					to occur Quarter 3 2022.
700379 - Water	0	2,015	0	100 %	Defect repaired in June 2021
Capex – Narrabri					and expenditure rolled to
– Maitland Street					2021/2022.
Water Mains					
Replacement					
(Carry over					
2020/2021)					
Total:	1,246,262	226,493	1,246,262		·

Strategic Management

DIRECTORATE



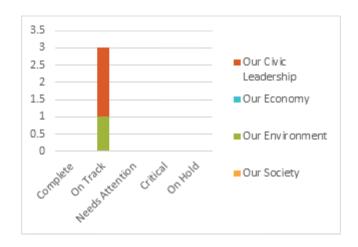
Service Plan Quarterly Report December 2021

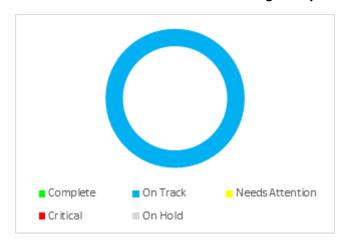
DISCOVER THE POTENTIAL

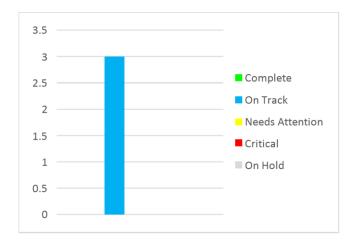
Progress by Theme – December 2021

Theme	Complete	On Track	Needs Attention	Critical	On Hold	Total
Our Society	0	0	0	0	0	0
Our Environment	0	1	0	0	0	1
Our Economy	0	0	0	0	0	0
Our Civic Leadership	0	2	0	0	0	2
	0	3	0	0	0	3







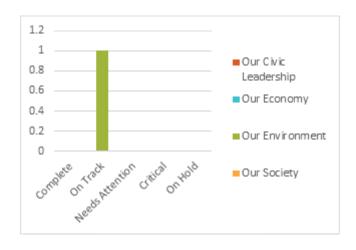


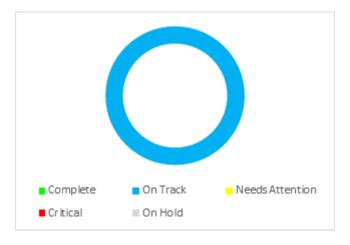
Emergency Support - Actions

Progress by Theme – December 2021

Theme	Complete	On Track	Needs Attention	Critical	On Hold	Total
Our Society	0	0	0	0	0	0
Our Environment	0	1	0	0	0	1
Our Economy	0	0	0	0	0	0
Our Civic Leadership	0	0	0	0	0	0
	0	1	0	0	0	1







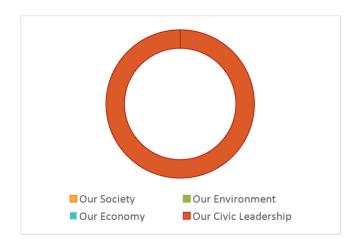


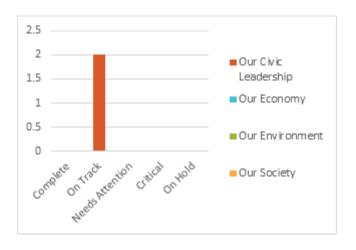
Actions	Target	Status	Progress	%
2.2.1.3 - Ensure Narrabri	30/06/2022	On Track	Discussion at most recent LEMC Meeting,	35 %
Shire has identified and			Council has nominated Disaster Recovery	
adequately resources			sites. Improvements being considered	
Disaster Recovery site(s).			include obtaining a generator for the	
			crossing theatre (planning complete,	
			waiting on grant funding) and the North	
			West Local Land Services are investigating	
			short term options for livestock. Property	
			Service team working in conjunction with	
			Fleet and Assets to investigate Generator	
			for The Crossing Theatre, being the	
			emergency evacuation centre.	

Strategic Management and Governance - Actions

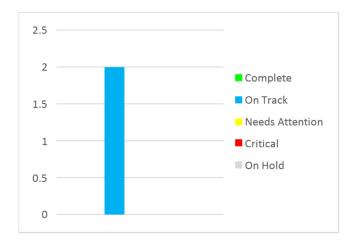
Progress by Theme – December 2021

Theme	Complete	On Track	Needs Attention	Critical	On Hold	Total
Our Society	0	0	0	0	0	0
Our Environment	0	0	0	0	0	0
Our Economy	0	0	0	0	0	0
Our Civic Leadership	0	2	0	0	0	2
	0	2	0	0	0	2









Actions	Target	Status	Progress	%
4.4.2.20 - Review all of	30/06/2022	On Track	To commence in February 2022 due to	5 %
Council's policies post			delay in Local Government elections to 4	
Local Government			December 2021.	
Elections in September				
2021.				
4.4.2.22 - Review all of	30/06/2022	On Track	Council Election was delayed to 4 December	5 %
Council's committees			2021. Committees to be decided by newly	
post Local Government			elected Council.	
Elections in September				
2021.				





Document Set ID: 1954510 Version: 5, Version Date: 09/03/2022